

Common EDI Challenges

Exchanging business data with trading partners and other organizations can be expensive and technically challenging:

- Many EDI solutions fail to scale under high volumes and become sluggish under peak loads.
- Standalone EDI systems need to be maintained separately from ERP platforms and create a disconnect between EDI processing and other business processes.
- Your partners will probably use different technology platforms and data formats than your own.
- Each partner has its own set of business rules for data validation, which results in delays while preparing to connect to a new partner.
- Lack of a centralized view of error patterns over time results in significant manual effort.



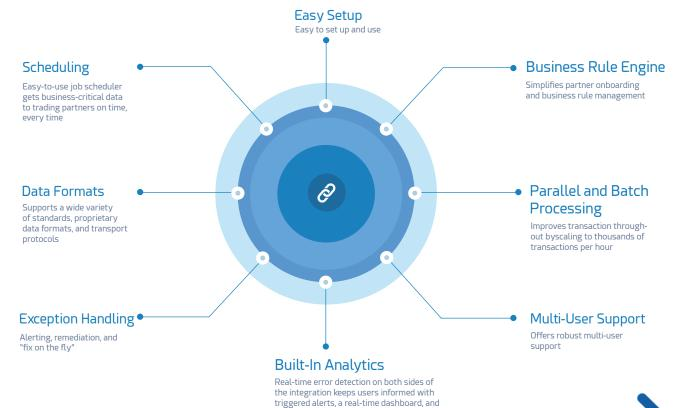
- Inconsistencies or failure to comply with your partners' business rules will lead to expensive chargebacks and rework.
- Many traditional EDI services charge by the transaction, which negatively impacts margins and often discourages smaller partners from establishing lines of communication.

Introducing PartnerLinQ

Visionet's PartnerLinQ is a highly scalable, reliable, and configurable EDI & B2B interchange solution that integrates natively with Microsoft Dynamics 365 for Finance and Operations and supports integration with any other ERP system.

PartnerLinQ is the perfect tool for B2B communication with both EDI and non-EDI trading partners:

PartnerLinQ is the perfect tool for B2B communication with both EDI and non-EDI trading partners:




detailed reports

Easy Deployment

PartnerLinQ is designed for rapid implementation. Its scalability and flexibility make it a perfect data interchange solution for any organization. Capable of processing thousands of transactions per hour, PartnerLinQ can transmit data between large enterprises and its support for both VAN-based and direct-to-partner connections allows it to interface easily with existing EDI investments.

With support for either SaaS or on-premises deployment, PartnerLinQ gives businesses the freedom to choose their preferred method of implementation. While most organizations prefer the "access anywhere" convenience and low ownership cost of cloud deployment on Microsoft Azure, others require on-premises deployment for reasons such as enhanced security compliance. PartnerLinQ is a perfect choice in for either scenario.





Meet 100% SLA requirements and reduce chargebacks with active alerting

Centralized Management

PartnerLinQ users can easily monitor EDI performance at a glance using the platform's centralized management console. The console's intuitive design helps users quickly identify transaction errors and their causes, and displays statistics on the progress of various inbound and outbound transaction sets. PartnerLinQ also generates alerts whenever specific events occur, which helps users address errors as soon as they emerge.

Easy Partner Onboarding

With its EDI-optimized business rule engine and extensive preconfigured business rule library, PartnerLinQ greatly improves the partner onboarding process. Instead of defining each partner's business rules from scratch, users can select existing sets of rules from the rule library and quickly customize them for any situation. Single-screen partnership-mapping flows enable users to rapidly onboard partners and dramatically simplify the design process. Rule validation can be configured at the partner, document, segment or field level, giving users fine-grained control. Once configured, this validation logic can be saved for convenient reuse with other partners and documents without hardcoding or code duplication.

PartnerLinQ supports communication with partners that already use EDI, as well as direct B2B transfers to non-EDI organizations. It supports a wide range of EDI formats like X12, UN/EDIFACT, and GS1 XML trade messages, non-EDI formats like XML and JSON, as well as custom formats to ensure reliable and secure communication with any partner organization. All major transport protocols are supported, including AS2, VAN, FTP, and SMTP.



Reduce partner onboarding time by up to 75%

Job Scheduling and Reporting

Users can process much higher transaction volumes with PartnerLinQ's job scheduler. The job scheduler allows organizations to send data at a specific time of day and process multiple transactions at once without user involvement. These features let users configure data transmissions on a schedule that meets their business needs, ensuring that they never forget to send their partners business-critical data.

PartnerLinQ comes with preconfigured reports that give users easy access to details about key EDI metrics. Advanced support for generating ad-hoc reports enables users to quickly combine any set of measures and dimensions to produce custom reports about virtually any aspect of EDI operations.

Configure data transmissions on a schedule that meets your business needs




Dashboard Analytics

PartnerLinQ provides a useful matrix of time taken for document processing, trend analysis for different issues, and a quick way to navigate to top-trending issues. A built-in BI dashboard allows users to drill down on different dimensions to view transactions and business-critical KPIs, review details, gain insights, and track delayed or missing transactions.

Quickly view top trends in the built-in dashboard

PartnerLinQ easily converts data between **FRP** and **FDI** formats



Rapid conversion between ERP and EDI data formats, intuitive partner onboarding and exception handling, centralized management, customizable reports and support for scheduled batch transactions make PartnerLinQ the right data interchange solution for businesses of all sizes.

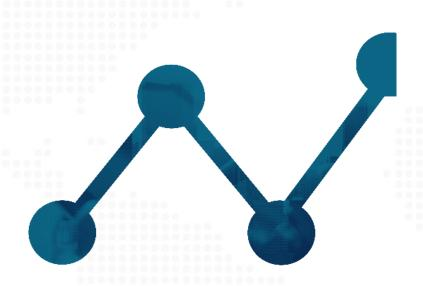
Reduce EDI support costs by up to 40% with PartnerLinQ 24x7 support team

ERP Integration

PartnerLinQ integrates natively with Microsoft Dynamics 365 and also supports integration with a variety of other ERP systems. PartnerLinQ operates independently and remains decoupled from your ERP deployment, which allows each platform to be reconfigured separately, without requiring modifications to the other.

PartnerLinQ easily converts data between ERP and EDI formats. Data fields are displayed in an easy-touse visual format, allowing users to create drag-anddrop connections between source and target fields. Search functionality helps users find elements in large data mappings, and the data mapper automatically connects child elements.

PartnerLinQ also provides built-in support for eCommerce platforms like Shopify, Magento, and many others, allowing companies to shift seamlessly between EDI and API-based integrations.



Why Visionet?

Visionet has become the preferred technology partner for several prominent brands across multiple industries because of our many strengths:

350+

Satisfied Customers

6500+

Employees Worldwide

Certifications

Numerous industry certifications

Partnerships

Strategic partnerships with technology principals

25 Years

Impeccable track record of solution delivery

Gold

Microsoft Partner



Our Global Presence

Headquarters

4 Cedarbrook Drive, Bldg. B Cranbury, NJ 08512 Tel: 609 452 0700 Fax: 609 655 5232

Lahore

Software Technology Park E1 Sehjpal Road, Lahore, Pakistan Tel: +92 111 797 836

Pittsburgh

183 Industry Drive Pittsburgh, PA 15275 Tel: 412 927 0226 Fax: 412 265 4182

Munich

Maximilianstraße 13, 80539 München, Germany Tel: +49 (0) 89 20 300 6444 Fax: +49 (0) 89 20 300 6450

Tampa

15310 Amberly Avenue Suite # 250, Office 40 Tampa, FL 33647

Bengaluru

AMR Tech Park, Ground Floor #23 & 24 Hosur Main Road Bengaluru Karnataka 560 068 India Tel: +91 806 669 0000

VISIONET

sales@visionet.com visionet.com



info@partnerlinq.net partnerlinq.net