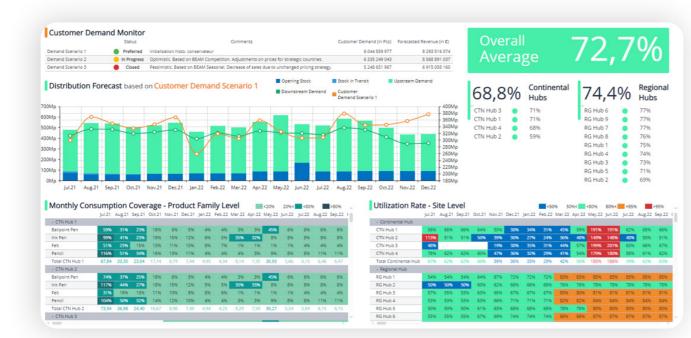
Enterprise Planning for Suppopulation



Enhancing Supply Chain responsiveness and resilience through Enterprise Planning

Supply Chain Management professionals are finding themselves under scrutiny to reduce costs and improve profitability while maintaining or improving customer service. Many lack access to timely, accurate data and rely on offline planning processes and tools like spreadsheets. With demand volatility increasing, product proliferation returning, and supply uncertainty growing, Supply Chain leaders need to progress. A more integrated and synchronized continuous planning approach helps Supply Chain professionals gain realtime visibility into the extended data that drive operational efficiency and intelligent insights.



With the Board Enterprise Planning Platform, businesses can easily create and amend plans and consider alternative scenarios to drive the best results across the Supply Chain. Thanks to Board's synchronized, responsive, and resilient approach, enterprises can gain greater clarity across the demand, supply, production, and procurement influences that impact operations.

Key benefits

Align supply with demand

- Plan faster and more effectively
- Increase visibility across supply and demand
- Assess material and capacity constraints
- Understand the impact of supply constraints on demand

Create a real-time alignment between Supply Chain and Finance

- Adapt plans at the same pace of market change
- Predict and respond to shifting trends
- Gauge the profitability and feasibility of plans
- Drive efficient inventory trade-off valuations

Achieve effective end-to-end planning

- Include key material constraints with suppliers
- Increase the opportunities for Vendor Managed Inventory
- Enhance responsiveness with customer distribution chains
- Synchronize supply and demand

Evaluate Supply Chain outcomes with scenario-led planning

串

→⊡ ⊂⊡→

- Present insights to executives for informed decisions • Compare and contrast critical alternatives in full granularity
- Consider relevant constraints and opportunities across planning

• Evaluate accurate alternative approaches through scenario planning

- Enable planning teams to develop scenarios across the Supply Chain



Why plan your Supply Chain?

Without a plan to connect resources to needs, unexpected events expose a lack of ability for the Supply Chain to respond and plan effectively. Board Enterprise Planning solves this lack by driving analytical insights and facilitating effective and responsive decisions.

A responsive planning approach:

- Assesses all significant constraints and likely changes
- Utilizes upstream and downstream data
- Connects market demand with material supply
- Considers production capacities, material availability, distribution capacity, and fulfillment variability

S&OP Application	Capacity & Network	Factory Capaci	ty Fact	tory to Hub Net	work	Productio	n Planning	Pro	ductio
							Ű		
	Production Forec	act tilia-	tion Do	to					
Process Perimeters	FIOUUCUOIIFOIEG	ast Utiliza	suon Ra	ite					
Current Planning Version:		Iul.21	Aug 21	Sep.21	Oct.21	Nov.21	Dec.21	lan.2	22
Version July 2021	Opening Stock	1 863 993	0	369.2.1 0	00021		2 163 995		3 169
Planning Horizon:	Downstream Demand	172 251 662	32 260 925	160 820 773	146 700 381	156 908 043	151 936 832	147.98	
Jul 21 - Dec 22	Production Need	170 387 669	32 260 925	160 820 773	146 700 381	156 908 043	151 936 832	147 98	4 168
Working Scenario Selection:	Production Adjustment	-515 050	0	0	-2 163 995	2 163 995	0		0
Production Scenario 1 🔹 …	Production Plan	169 872 618	32 260 925	160 820 773	144 536 386	159 072 038	151 936 832	147.98	4 168
Factory Selection:	Production Plan (hours)	1 696 353	322 609	1 608 208	1 445 364	1 590 720	1 519 368	1 47	19 842
Factory 1 v	Closing Stock	0	0	0	0	2 163 995	1 803 169		0
Factory i									
A POINT OF THE OWNER	Production Plan S	hift on Tim	0						
RCCP	rioduction nam 5							_	<80%
Production Time		Production Ne	ed Product	tion Plan A	kdjustment	Product Capacity (hours)	(hours)	a Usi	lization
	- Ballpoint Pen					(-00-0)	(100.0)		
Inter Factory Transfers	- Jul.21								
	4 colors Premium	24 247 6	48 23	3 732 598	-515 050	234 953	234 953	•	100
Period Filter	4 colors Limited Edition	6 077 5	47 6	6 077 547		58 459	60 775	•	104
	4 colors Grip	9 721 2	59 9	9 721 259		93 961	97 213	•	103
Month 1	4 colors Classic	14 524 4		4 524 471		140 239			104
Jul.21	Blue Ballpoint	7 250 8		7 250 882		69 819			104
Aug.21	Green Ballpoint	4 840 5		4 840 580		46 374		-	104
	Red Ballpoint	4 850 7		4 850 703		46 800			104
Sep.21	Black Ballpoint	7 265 0		7 265 036		70 036		-	104
Oct.21	Blue Grip Ballpoint Green Grip Ballpoint	12 117 0		2 117 093 5 074 414		116 431 58 765		-	104
Nov.21	Red Grip Ballpoint	9 682 7		9 682 735		93 162		-	10:
Dec.21	Black Grip Ballpoint	14 603 6		4 603 620		140 517			104
lan.22	Total Jul 21	121 255 9		0 740 939	-515 050	1 169 515		-	105
Feb.22	- Aug.21								
	4 colors Premium	4 932 0	06 4	4 932 006	_	206 931	49 320	•	24
Mar.22	4 colors Limited Edition	1 242 7	02 1	1 242 702		51 389	12.427	•	24
Product Filters	4 colors Grip	1 966 8	93 1	1 966 893		79 510	19 669	•	25
and the second	4 colors Classic	2 952 8	40 3	2 952 840		118 590	29 528	•	25
Product Family	Blue Ballpoint	1 487 6	50 1	1 487 650		57 590	14876	•	28
Product D	Green Ballpoint	981.4	12	981 412		40 805	9814	•	24
	Red Ballpoint	981 7		981 714		41 158			24
	Anna an Anna anna an			100.010		C1 C83		-	-

Plans matter. They must be responsive to the latest data and presented quickly to enable Supply Chain planners to make insightful decisions while also considering:

- Aligning supply with demand
- A real-time connection between Supply Chain and Finance
- How to plan end-to-end effectively
- Using scenarios to measure and evaluate profitable viable plans



Align supply with demand

An improved Supply Chain infrastructure ensures advantageous inventory management and cost savings and will close the gap between demand and fulfillment through Enterprise Planning. Additionally, technological transformation can shift business paradigms toward sustainability and help businesses understand and lessen the impact of their operations on the world, all while embracing and managing change as an opportunity to build and grow future Supply Chains.



Crafting a resilient Supply Chain involves enhancing local manufacturing and outlining a sequence of recommendations for expanding the Supply Chain while leveraging partnerships built upon unified processes and industry-wide planning insights. Board enables this by enhancing visibility across supply and demand and driving thorough and robust data sourcing, combined with accredited and accountable data structures to allow comprehensive decision-making at the right level and granularity.

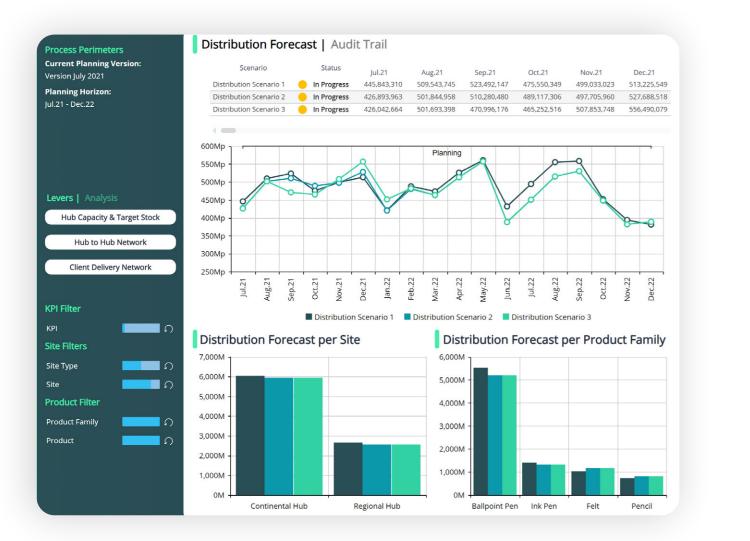
Gigaset uses Board to plan monthly sales through rolling order forecasts. The outcomes of these forecasts are consolidated and checked centrally by the Supply Chain department to form the basis for the turnover forecast. The Supply Chain team takes this data as the foundation for the entire Supply Chain Management process to create an intelligent and strategic plan.

Gigaset

Create a real-time alignment between Supply Chain and Finance

Companies are looking to align their business plans and Supply Chain strategies, closing the void between Finance and Operations. These companies are looking to make Supply Chain data an integral part of the company's planning and forecasting processes by viewing operational plans from revenue and profitability perspectives.

As an Enterprise Planning Platform, Board delivers planning, analysis and simulation processes in a single environment, closing the gap between Finance and the Supply Chain to create viable plans. Supply Chain executives can go beyond the boundaries of an internal-only plan to include vital external insights that enable the wider Supply Chain to leverage extended opportunities and avoid unforeseen external constraints.





By a click on a button and a few calculations and algorithms working in the background, we immediately gain full control of operational data. This is exactly the concept of bridging finance teams with their operational business partners. In the past, I had to base choices on gut feeling. Today, thanks to Board, we justify decisions directly on data.

Senior Manager Planning & Performance Management

(oca:Cola



To adopt an integrated S&OP process, we wanted to introduce a system that visualized the entire process. With Board, we can check the status of planning results at any time and identify where we are in the planning stage. Planning quality, accuracy, and transparency have significantly increased while the amount of work has reduced.

Director of Global Planning & Logistics

KUKA

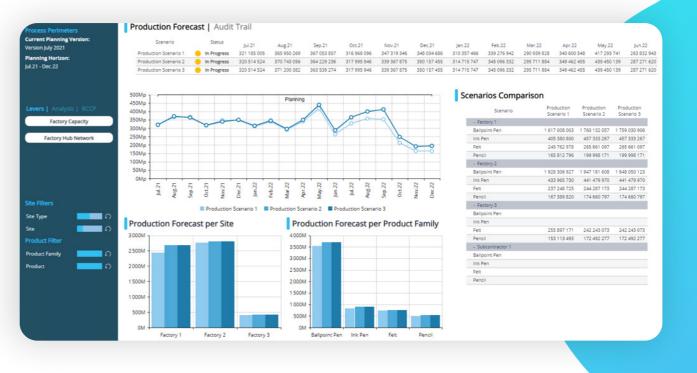
operation 129 227 (/ operation 2289 994)7

e / operation 122 334

n 552 390 ni000x0x0xx0xx0+

Define effective end-to-end planning

The challenges of adapting the Supply Chain and its plans were plain to see in many industries even before the additional stress and pressure of unforeseen pandemics and other circumstances hit. Leading these challenges was an ever-increasing pressure for businesses to make the Supply Chain more sustainable, become more digital, and adapt to new and demanding business models, all while enhancing efficiency. At the same time, the Supply Chain was suffering from a distinct lack of capability to adapt to rapid, significant changes in demand volume and customer behavior. Today's market only succeeds in further magnifying the need for more responsive planning with built-in agile ecosystems, enabling Supply Chain executives and their teams to plan more responsively with fresher data and readily adaptive planning tools.



With Board, intelligence and insight lead the Supply Chain to cover end-to-end processes, which encompass a range of granularity levels and different time horizons. Supply Chain managers and planners are looking to recommend the right decisions and empower executives to make informed decisions based on reliable data. Board helps align business decisions and results in more feasible, profitable plans.

Board helped us overhaul our demand and supply chain planning processes, leading to a more accurate, responsive, and profitable framework. If you're still using Excel sheets to run your business, you need to jump into the 21st century by taking that first step and finding a solution like Board to get off those sheets. And it can be done incrementally!

Senior Manager of Demand Planning and Financial Analysis

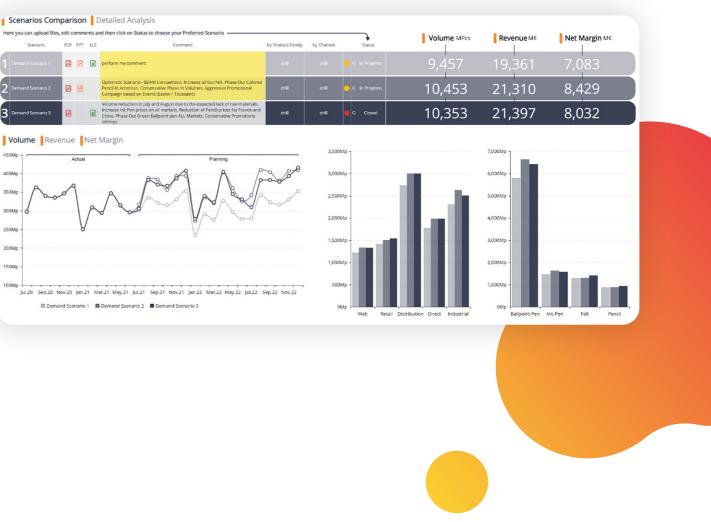
StarKist.

Evaluate Supply Chain outcomes with scenario-led planning

As gaps exist in supply and demand, carefully considering the projects, products, and contracts that remain undefined is necessary to ensure plans stay insightful and commercial. Developing future portfolio plans that will turn into quantified and defined products, contracts and propositions allows the join between bottom up and top-down plans to be managed and filled.

Board helps enterprises to manage the gap between operational and aspirational forecasts. This includes products that are still to be defined, new markets to explore, and alternative supplies to consider. Smarter NPI (new product introduction) and portfolio management become integral to the considered scenarios. The Board Enterprise Planning Platform continues to evolve, feeding data back and forth between plans and various data sources and enabling users to evaluate the impact on the Supply Chain from different disruptions in near real-time.

Volume Revenue Net Margi



About Board

The Board Enterprise Planning Platform powers financial and operational planning for more than 2,000 organizations worldwide. Industry leaders trust Board to turn complex data into better decisions with Al, analytics, and tailor-made solutions for enterprisegrade challenges. Global brands including H&M, BASF, Burberry, Toyota, Coca-Cola, KPMG, and HSBC use Board to enhance workflows and strengthen their competitive edge.

Founded in 1994, and now with 25 offices worldwide, Board is recognized by leading analysts including BARC, Gartner, and IDC.

www.board.com

