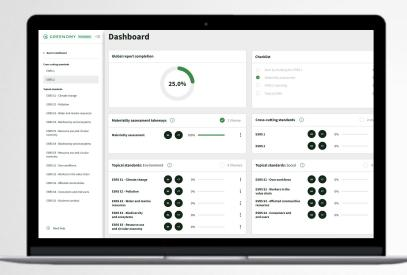


# CSRD/EU TAXONOMY REPORTING SAAS

**OCTOBER 2023** 



# THE GREENOMY SAAS FOR CSRD/TAXONOMY REPORTING DIGITIZES, AUTOMATES AND SIMPLIFIES YOUR ESG REPORTING PROCESS















#### SIMPLIFIED AND UP-TO-DATE REGULATIONS

We maintain the entire EU Taxonomy and CSRD's ESRS in a simple web interface filtering the relevant information, guiding you each step of the way and providing you immediate ad-hoc support.

#### WORKFLOW TO MANAGE TEAM INTERACTIONS

Easily collaborate directly in the tool by assigning tasks to internal or external users and by tracking the progress of all activities.

# 1-CLICK DISCLOSURE TO SELECTED EXTERNAL STAKEHOLDERS

Selectively provide access to regulators, investors, banks, auditors to partial or full reports in 1-click.

#### **AUTOMATION TO PRE-FILL REPORTS**

Automate the completion of your reports by integrating the Greenomy Portal to your internal and external data sources (structured or unstructured), and by leveraging our Al modules to read your documents and extract the relevant data points.

# THE SAFEST PLACE TO STORE & SHARE YOUR ESG DATA

Greenomy applies the highest standards of data protection and privacy. We are ISO 27001 & 27701 certified and aligned with SOC2.



# **COMPANY PORTAL**

## **KEY FEATURES**

# FRAMEWORK INTEROPERABILITY

Efficiently prepare disclosures across ESG frameworks (CSRD, EU Taxonomy, ISSB, GRI)



#### **CAPACITY BUILDING**

Resource Hub & additional info, continuously updated with latest legislative changes



#### WORKFLOW

Coordinate tasks & deadlines for teams across your entire group within the portal



#### AI & AUTOMATION

Custom Generative AI tailored to ESG & integrated into your reporting journey



#### **DATA INTEGRATIONS**

100+ connectors enabling easy flow of your data into the portal





## **REPORT GENERATION**

Easily share report with external stakeholders





## **CSRD MODULE**

# **EFFICIENTLY MANAGE YOUR ESRS REPORTING ACROSS YOUR ORGANISATION**

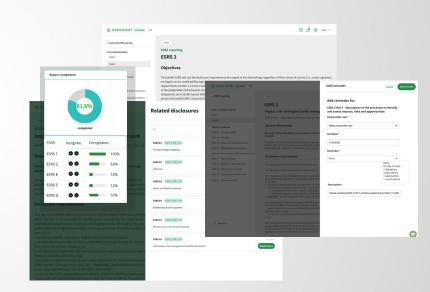
The CSRD mandates large companies to report in compliance with European Sustainability Reporting Standards (ESRS). There are 12 ESRS: 2 cross-cutting and 10 topical standards that include ~1,200 data points. Companies will have to apply the new rules for the first time in 2025 based on their 2024 data.

### **KEY BENEFITS**

- Navigates through the ESRS that matter for your organization
- Uniquely identifies the ~1,200 data points included in the ESRS
- Facilitates navigation between disclosure requirements
- Streamlines team collaboration and data collection
- Automates reporting and data sharing across your organization
- Simplifies the audit readiness process

### **KEY FEATURES**

- Filters ESRS requirements based on your materiality assessment results
- Enables the plug-in of internal documents to support a semiautomated disclosure.
- Navigates the ESRS' interconnection and allows for the reuse of relevant answers' sections
- Assigns key stakeholders across the organization to specific tasks
- Monitors data collection and ensures completion of your CSRD report
- Reviews key metrics and targets of the ESRS along with their underlying data







## **EU TAXONOMY MODULE**

# **DESIGNED TO STREAMLINE YOUR EU TAXONOMY SCREENING SCREENING**

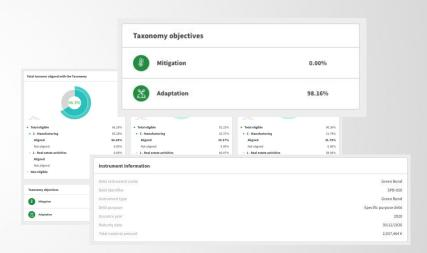
Our EU Taxonomy solution is designed to help you easily evaluate your entity and debt instruments' alignment with the EU Taxonomy. The tool allows you to seamlessly plug your internal data, and guide you, thanks to helpful documentation and guidance, in your sustainable reporting journey. Moreover, by remaining up-to-date with the latest legislative changes, it supports the automatic production of your EU Taxonomy compliant report in a cost and time efficient manner.

#### **KEY BENEFITS**

- Digitised the entire EU Taxonomy technical screening criteria
- Facilitated internal team engagement and customized data plug-in
- Supports your team with helpful documentation and best practices
- Automates regulatory compliant report generation
- Provides a solid foundation for a transition plan

#### **KEY FEATURES**

- Provides continuous monitoring and updates based on legislative changes
- Offers ERP & data connectors for seamless integration and rolebased task management
- Includes a proprietary resource hub that centralizes key intelligence and best practices
- Enables progress tracking, dashboarding, and generation of your EU Taxonomy reports
- Provides peer benchmarking and performance analysis



The Greenomy solution is easy to use. The step-by-step user guide is effective in generating a complete report in line with investors' expectations and the EU Taxonomy





# **ESG DATA INTEGRATIONS**

# WE HELP COLLECTING ESG DATA FROM SOURCE TO REPORTING

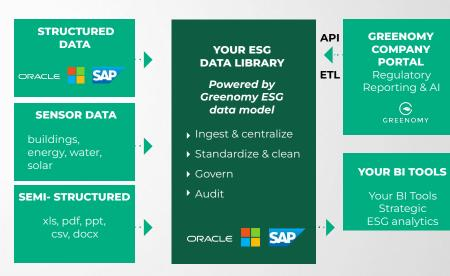
Our ESG Data Experts help you define what sustainability KPIs to measure for regulatory compliance and strategic steering based on our ESG data models. Our cloud-based integration tools connect your ESG data lakes, ERPs or IT systems to our APIs for semi-automated reporting, time-savings and audit-readiness.

### **KEY BENEFITS**

- Trace data end-to-end (Data lineage & auditability)
- Automate reporting when possible
- Integrate into your existing IT landscape
- Manage quality and keep control over your

## **KEY FEATURES**

- ► ESG data models with 2000+ data points
- 100+ data connectors to your data lake or IT systems
- ESG data fit for reporting and strategic steering in (your own) BI
- Al on your documents to extract qualitative information





Thanks to Greenomy's holistic view on ESG data, I managed to automatise my reporting and keep the pace in this rapidly evolving landscape





# PREPARE YOUR SUSTAINABILITY REPORTING **WITH GREENOMY**

# Sign up now for a trial www.greenomy.io







# **ACCELERATING THE TRANSITION TO A SUSTAINABLE FUTURE**









