



Power Platform Center of Excellence (CoE) Kit

The Power Platform Center of Excellence (COE) Starter Kit provided by Microsoft is a comprehensive set of pre-built tools and resources designed to help organizations establish and manage their Power Platform COE effectively. The Starter Kit includes:

- Power BI Reports: Pre-configured Power BI reports that offer insights into Power Platform usage, adoption metrics, app inventory, governance, and compliance data. These reports enable COE teams to monitor and analyze the health and performance of Power Platform applications within the organization.
- 2. Power Apps Canvas Apps: Ready-to-use canvas apps that facilitate various COE activities, such as requesting new apps, submitting feedback, accessing documentation and resources, and managing governance policies. These apps provide a user-friendly interface for COE members and app owners to interact with COE processes and workflows.
- Power Automate Flows: Automated workflows built with Power Automate to streamline COE tasks, such as app provisioning, policy enforcement, notification alerts, and data governance processes. These flows help automate routine tasks and ensure consistency in COE operations.
- 4. Documentation and Best Practices: Guidelines, documentation, and best practices for setting up and operating a Power Platform COE, including governance policies, security recommendations, training materials, and implementation guidance. These resources serve as a reference for COE members and stakeholders to align with industry standards and Microsoft recommendations.

Overall, the Power Platform COE Starter Kit empowers organizations to establish a centralized governance structure, drive adoption, and maximize the value of the Power Platform within their organization by providing pre-built tools, reports, and guidance tailored specifically for COE teams.



Centre of Excellence Components

Core Component

These components provide the core to get started with setting up a Center of Excellence (CoE). They sync all your resources into tables and build admin apps on top of that to help you get more visibility of the apps, flows, and makers in your environment. The core components solution contains assets relevant only to admins.

Governance Component

After the inventory is setup and you become familiar with your environments and resources, you might start thinking about governance processes for your apps. You might want to gather additional information about your apps from your makers, or audit specific connectors or app usage. The Governance components solution contains assets relevant to admins and makers. The Governance component helps to govern the environment using the apps and flows.

Nurture Component

An essential part of establishing a Center of Excellence (CoE) is nurturing your makers and an internal community. You want to share best practices and templates, and onboard new makers. The assets in this solution can help you develop a strategy for this motion. The CoE nurture components solution contains assets relevant to everyone in the organization: admins, makers, and users of apps and flows.

Theming Component

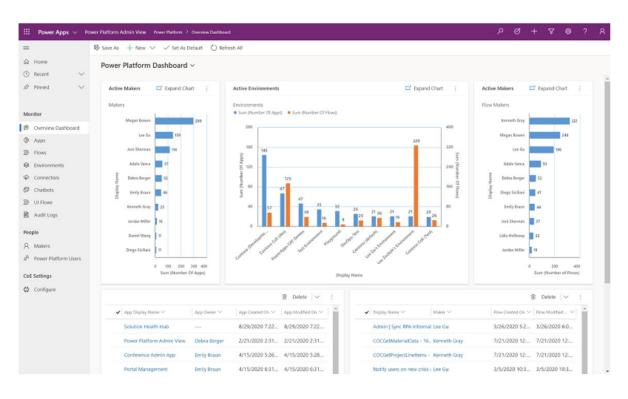
You use theming components to create and manage themes for canvas apps. A *theme* contains a collection of styles that define multiple design properties for controls and components such as colors, fonts, and borders. These styles are then applied automatically when makers use the themed template app to create a new app; controls and components are automatically themed. The theming components help ensure that makers can focus on what matters—the business logic and problem they're trying to solve—and users can have a consistent experience when using apps.

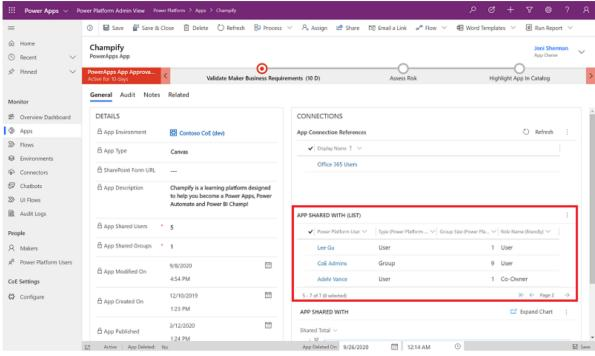
Innovation Backlog components

the Innovation Backlog app helps to ask users to submit ideas for apps and flows that need building and describe pain points with the current process. As users describe the process, they will provide information about personas involved, tools used, and measures for improvement. This information is then used to calculate an ROI and complexity score.



Power Platform Admin View

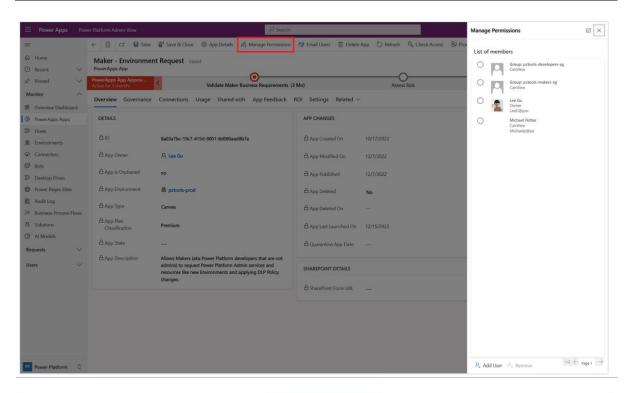


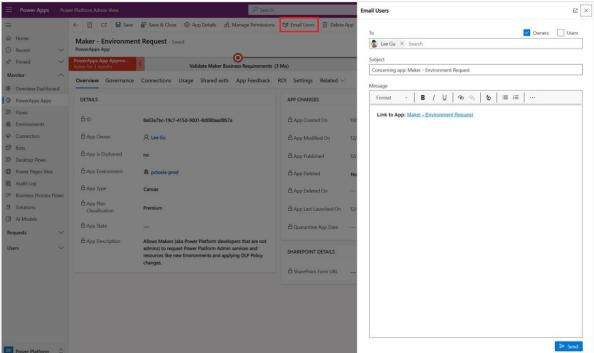


Power Platform CoE Installation Kit



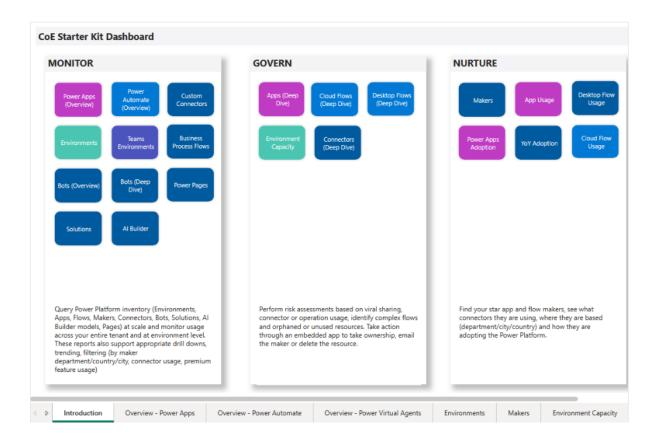








Power BI Dashboard and Reports



Power Platform CoE Installation Kit





