Introducing Surveil

Advanced Insights and Analytics for Microsoft Services



About Us

Founded in 2009, ITEXACT Limited is a global cloud services company, specialising in cloud-centric software and subscriptions, asset and identity management, and security and governance.

The Surveil platform sits at the heart of our offering, providing Al-powered intelligence to optimise cost, adoption, security, and customers' Microsoft investments.

4m users managed on Surveil through existing partners, across 200 EA-based clients and 15,000 CSP clients



What Does Surveil Do In M365 & Azure?



- Cloud costs remove waste, invest in value
- Adoption and ROI
- Productivity
- Joiners/leavers & resource leaks



- Security feature usage and alerts
- Governance, compliance, and audits
- Secure identities & resources



- Smarter decision-making
- Laser accuracy on EA/CSP renewal planning (Supporting NCE)
- Al-powered intelligence presented on custom dashboards
- Ease of visibility

Technical Details

80+ APIs connected

PowerBI embedded for analytics

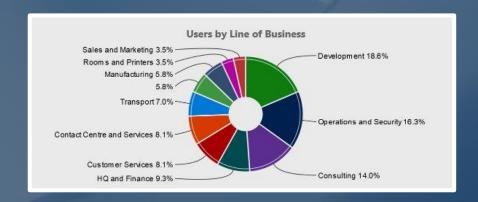
200+ PowerBI dashboards and counting

Azure and M365 on same platform

Cost Optimisation



- Understand Cloud Spend with AI recommendations
- View, manage, and plan licensing costs
- Financial planning with Prediction
- FinOps based on Microsoft's 10-point checklist
- Align IT billing with Business Categories
- Empower people to control costs
- Optimise your Microsoft investments including Dynamics
 365
- Remove and reallocate licences as needed
- Handles licences for inactive and disabled accounts
- Link Resources to Business Context with AI Tagging



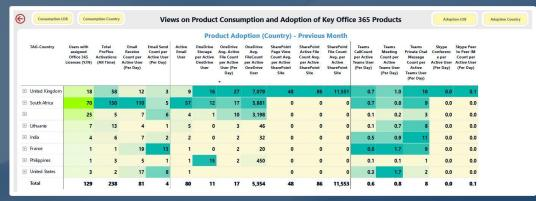


App Usage and Adoption



Drive adoption and understand productivity and collaboration levels in different areas of your business:

- View licensed application adoption across the
 M365 suite not just the office apps
- View adoption and usage trends.
- Drill down to the specific features used, for each application.
- Make sizeable and achievable decisions actionable insights
- Accurate metrics for your M365 change programs





Productivity



Operational Improvements:

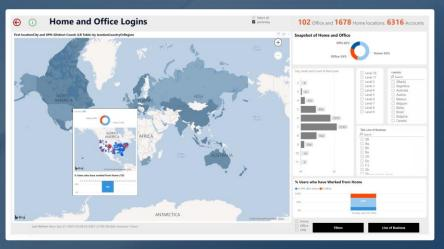
- Quick Access to all your Microsoft environments
- Operational Efficiencies saves FTEs of time
- Metrics to measure and manage your programs
- Modern workplace dashboards

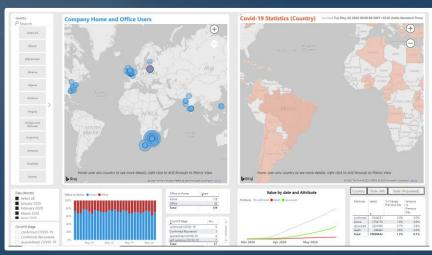
Understand how changes affect your employees' productivity:

• How do employees adapt to changes e.g., in operating models and productivity methods/technologies.

Use the information to:

- Spread the best trends across your organisation
- Help employees that need it most, to be productive
- Send targeted digital training offers with a click



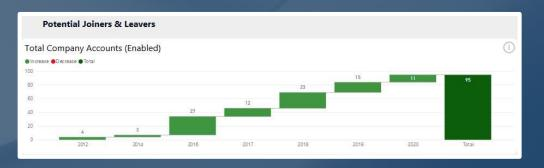


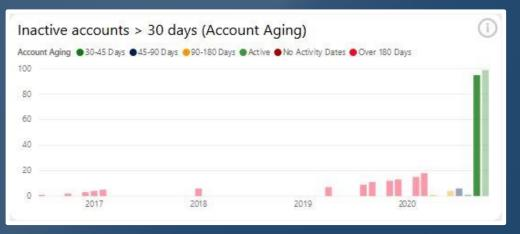
JML



Reduce Costs, Manage Security Risk:

- Know your (potential) joiners and leavers.
- Both IT and HR can initiate actions, independently in a timely manner, without having to wait.
 - Remove or reallocate licenses from inactive accounts.
 - Plug the risk of security leaks:
 - Remove unneeded access.
 - Restrict access for high-risk leavers.





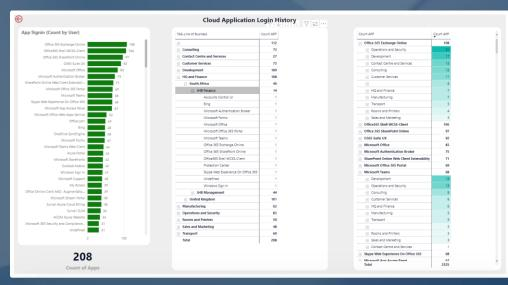
Security Feature Usage

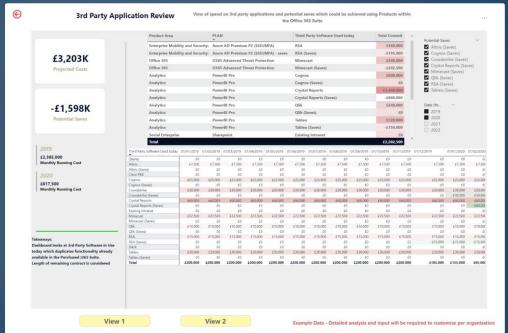
Replace 3rd-Party Apps that have Duplicate Functionality

Plan out the replacement of third-party applications with functions that your Microsoft 365 subscription already has?

- Better understanding of Shadow IT
- See all the applications being accessed by your employees (MS linked applications in cloud).
- Al Recommendations for which applications to replace and potential savings estimated.







Governance & Compliance Audits



- Governance Reporting, Overviews, Audits: get the basics right
- Business Alerting Engine: better and more focused response
- More effective Incident Response
- M365 Security Overviews and Compliance
- Enhanced Security with M365 Combined
- Governance Reporting
- Infrastructure Architecture and Governance

Governance Reporting

- Bring business context to regulatory compliance.
 - Understand the costs and resources involved.
- Includes reports for PCI, ISO27001, CIS, NIST 800-171 & 800-53, etc.
- Tagging Engine filters by business categories, know which:
 - Business-critical services to invest in
 - Areas to optimise or ignore (e.g., temporary test environments)

Securing Identities



Identity and Resource Management:

- Secured Identity and Access Management
- Clean up existing AD and Azure Tags without write access
- Know your Joiners/Leavers and manage resource leaks
- Full Business understanding of your Resources
- Modern Workplaces Dashboards Home/Office Insights

Identity Health Automation

Automate your AD optimization and clean up.

- For better AD health and better business context.
 - Filtering and sorting that makes business sense.
 - E.g., by business owners, business unit, function, department, cost centre, region, etc.
 - Review, clean up, improve and update via our AI tagging engine.
- Better license allocation, based on functionality required.



Decision-Making



Our AI Engine combines your key business metrics and environment with deep data analytics, before framing it in a recognisable business context.

Make better decisions through:

- Recommendations
- Trigger Events
- Various analytics

Financial Planning with Prediction

- Predict future costs
 - See trends in costs for the past year.
 - View forecasts for spend.
- View and manage exceptions and outliers, by any business category.
- Cognitive Predictive Forecasts Seasonal, quarterly, based on increases, etc.



Operational Summary			3 Year view of license commitments, paid and pending amounts plus any additional reservations during the fixed commitment which could influence year on year pricing.			Summary View
Year 1	July 2018 Period From - To	£55,239	£0	£0 Y1 Paid	£55,239	Year 1 Detail
	June 2019			£0 Y1 Remaining Cost	Y1 Total Cost	Teal Detail
Year 2	July 2019 Period From - To	£55,239	£5,732	£3,000 Y2 Paid	£60,971	Year 2 Detail
	June 2020			£2,732 Y2 Remaining Cost	Y2 Total Cost	
Year 3	July 2020			£100		
		£55,239	£975	Y3 Paid	£56,214	Year 3 Detail
	June 2021			£875 Y3 Remaining Cost	Y3 Total Cost	

Renewal Planning



See your EA costs however you want, in ways relevant to you.

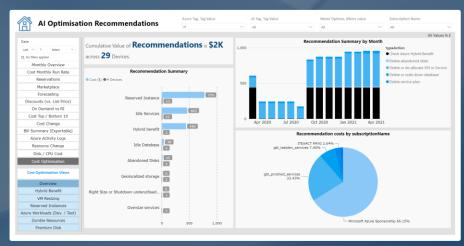
- Easily manage your MS budget and re-bill, be it internally or externally.
- View licence cost by:
 - o Country, region, cost centre
 - Business Unit, department, LOB
 - Operational environment (e.g., Dev vs Prod)
 - Individual user
 - Any other custom view.

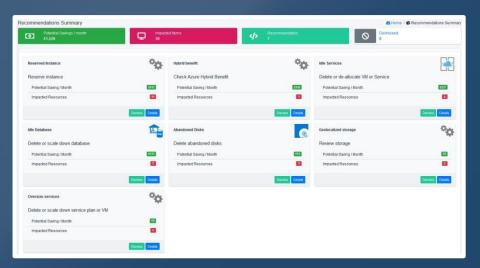
- EA renewal planning remove waste, invest in value
- Supports EA, CSP, PAYG, MCA, etc.
- Al Recommendations engine help to secure 18-37% savings
- Financial Transparency via Automated AI Tagging Engine
- Multi-tenant views (Merger & Acquisition)
- Remove SaaS Fragmentation via single pane-ofglass view

AI-Powered Intelligence

- Quickly see which areas are contributing to costs
- Take action accordingly from the same screen, with a few clicks
- Picklist of optimisation benefits you decide how much to review, one step at a time







Ease of Visibility




Relevant dashboards for leadership teams to focus on key areas:

- Growth Insights.
- Top Costs by Line of Business
- Top Areas of Risk Level and Impact
- Critical Areas of Resource Consumption and Spend.

C-Level Dashboards

- Take out the technical detail:
- Focus on key areas, e.g., high-level overviews of:
 - Product adoption and consumption
 - EA and license financial summaries.
 - Reservation True-up details every day, so
 no surprises at the end of the year





Thank you!

Get in touch: info@surveil.co

Find out more: www.surveil.co