

## Small & Medium Business ESG Data Management Solution

**Green Project Primer** 

#### **Green Project's Solution**

An accessible carbon management platform to meet SMBs wherever they are in their sustainability journey

#### 1 Automated Data Collection

Robust integrations to take the complexity out of in-house ESG accounting

4 Comprehensive Reporting Capabilities Ready-to-submit reports for leading ESG frameworks like CDP, SBTi, EDCI, SFDR, CSRD, and many others!

- 2 Easy-to-Use Environmental Dashboard Straightforward tools for companies to access ESG insights quickly
- 3 Integrated Social & Governance Hub

Data visualization and reporting to manage all sustainability needs from one place

#### 5 Vetted Carbon Reduction Projects

Pathway to carbon neutrality via vetted carbon offset & renewable energy credits

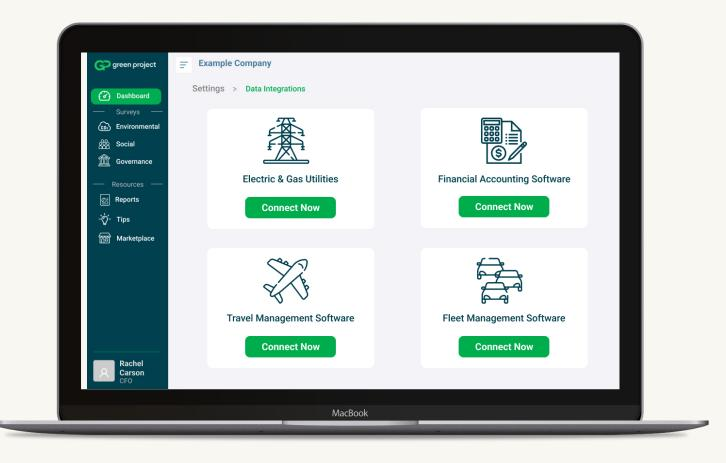
6 Supply Chain ESG Management Tools

Meet all your emissions reduction and reporting commitments

### **1. Automated Data Collection for your suppliers**

~95% of data entry can be automated via data integrations & bulk file upload,

making onboarding take minutes, not months



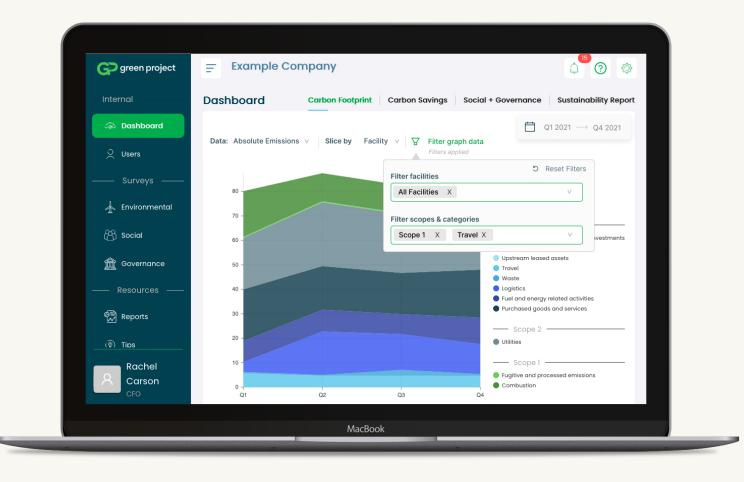
Integrations with leading financial accounting & travel management software, plus 12k+ utilities globally

Real-time mapping of company energy, activity, and expense data to verified emissions factors from our proprietary global database

CO2 emissions calculation in full compliance with the GHG Protocol, PCAF, and industry-tailored guidance

#### 2. Easy-to-Use Environmental Dashboard

Climate transparency and a pathway to carbon neutrality via accessible ESG insights



Detailed insights on an organization's highest emissions areas, including product-level and facility-level data

Robust facility and user management tools to engage the relevant stakeholders within your organization

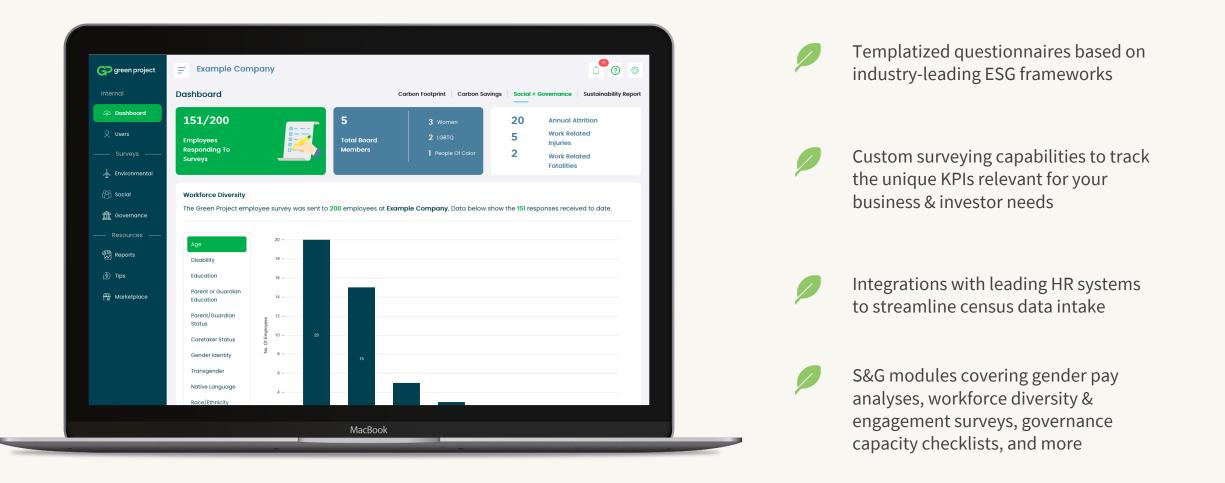
Target-setting module for Net Zero tracking & forecasting, as well as custom KPI selection and monitoring

2

Waste & water management via utility integrations and dashboard analytics

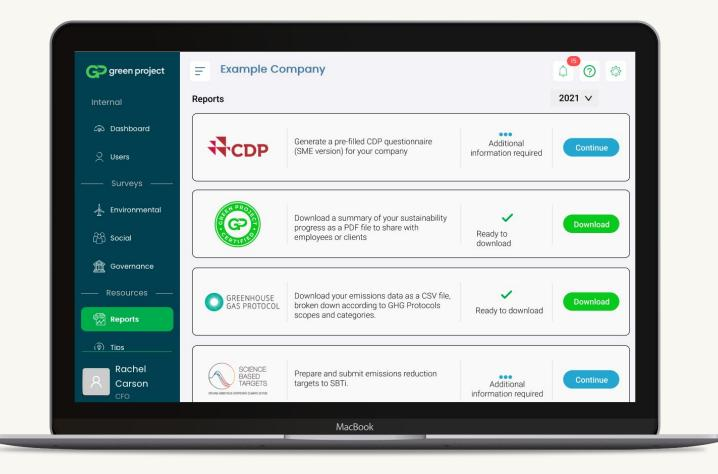
#### 3. Integrated Social & Governance Hub

Surveying, goal-setting, data visualization, and reporting tools to manage all ESG needs from a singular location



## 4. Comprehensive Reporting Capabilities

Ready-to-download reports for major ESG frameworks to meet regulatory, investor, and purchaser needs



- Pre-populated ESG reports
  - CDP Climate Change Questionnaire
  - SBTI Corporate Net-Zero Standard certification
  - Greenhouse Gas Protocol

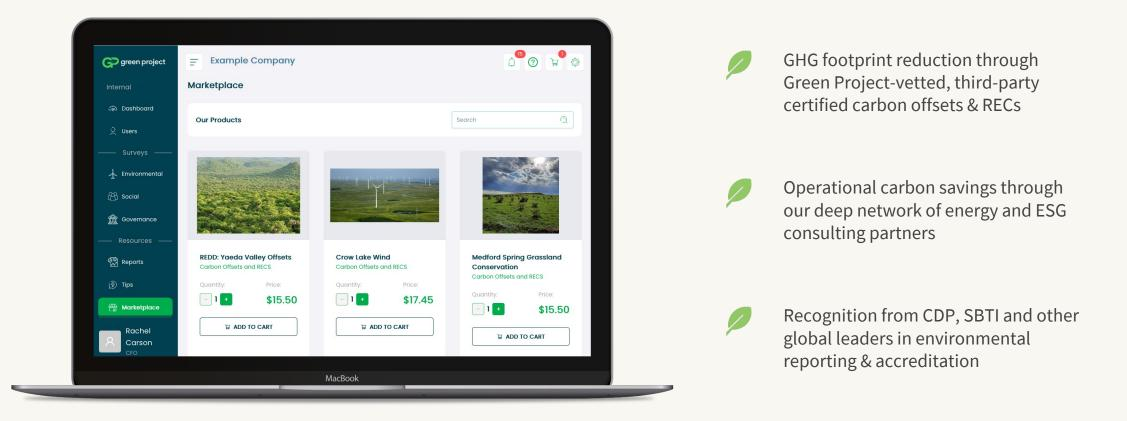
#### Auditable GHG emissions footprinting

- Robust documentation of emissions factor data sourcing, reliability, and methodology
- Partnerships with leading auditors such as KPMG to streamline client data accreditation
- Reporting agency partnerships
  - Relationships with SBTi and ILPA to simplify the submission process

Companies can permission ESG data sharing with B2B purchasers or investors to automatically deliver reports within Green Project's platform

#### **5. Vetted Carbon Reduction Projects**

Accessible carbon reduction tools and products to help you achieve your climate goals



After uncovering a company's carbon footprint, our platform equips them for present mitigation and future operational improvement

### 6. Supply Chain Management Tools

Intuitive vendor ESG data visualization, management, and reporting from a unified supply chain dashboard

🕜 Dashboard — Surveys —	My Suppliers &	My Suppliers & Vendors			+ Invite Vendor	
Environmental     Social	Vendor name	Industry	Footprint (Mtons)	Status	Action	
Governance Resources — Come Reports - $\dot{Q}$ - Tips Marketplace My Vendors	Office Depot	Office Supplies	1742	Connected	◎ 🖬	
	Accountants	Professional Services	72	Connected	0 1	
	IT Contractor	IT Services	980	Connected	◎ 💼	
	Graphic Designer	Professional Services	3735	Connected	◎ 🛍	
	Box Factory	Manufacturing	-	••• Invited	◎ 🖬	
	Exec Solutions	Professional Services	-	••• Invited	◎ 🖬	

#### From a supply chain portal, B2B purchasers can:



Invite key suppliers and monitor their onboarding – we'll handle the rest

Drill into suppliers' ESG performance and set carbon reduction targets

Distribute customized risk assessments, ESG questionnaires and training videos

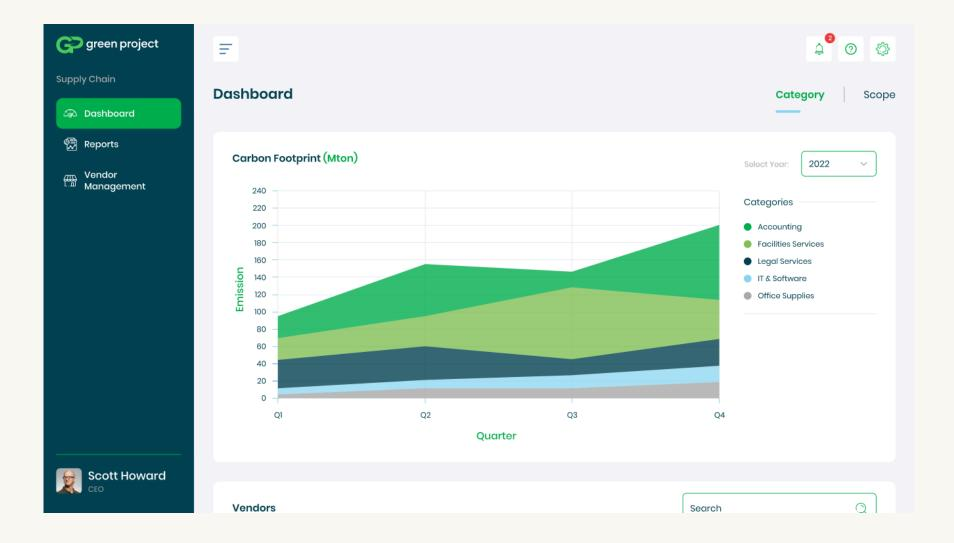
Instantly download supply chain engagement reports to share with CDP, investors, and other key stakeholders

**Platform white labeling and interoperability** via direct API integration into any existing ESG management systems **to facilitate seamless supplier relationship and data management** 

## Appendix A Sample Features

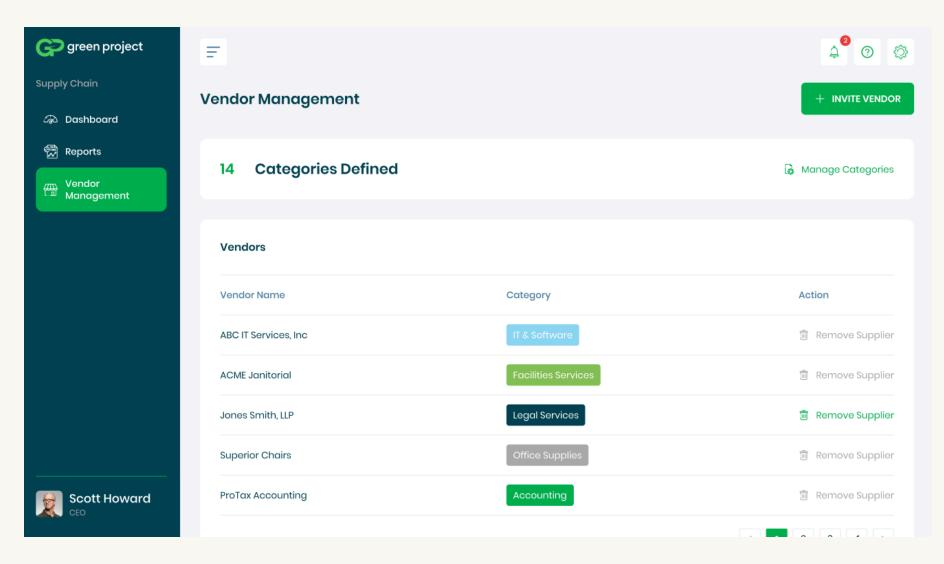
#### Supply Chain Management (1 of 3)

Supply Chain Dashboard - monitor emissions across your supply chain with drill down available into category and company specific data



#### Supply Chain Management (2 of 3)

Supply Chain Dashboard - define and manage companies across your supply chain in dedicated vendor management view



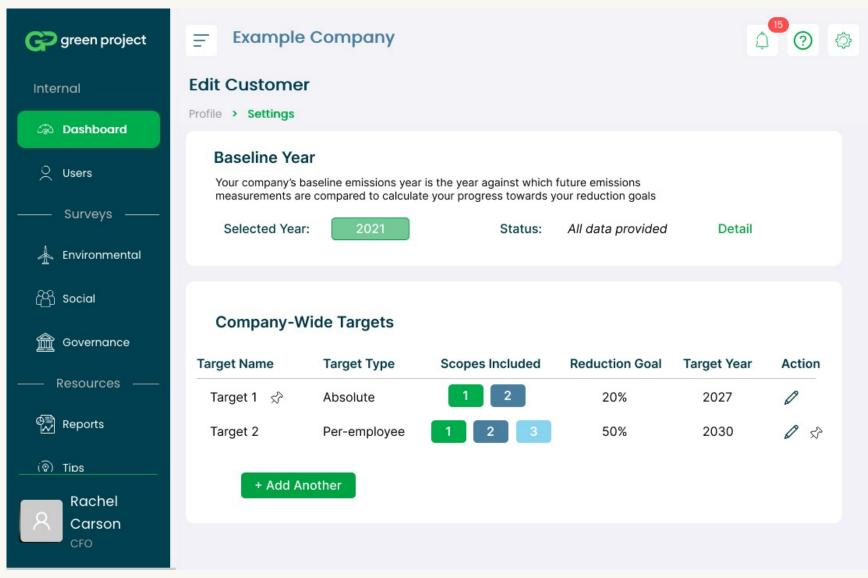
#### Supply Chain Management (3 of 3)

Supply Chain Dashboard - define and manage emissions reduction targets at the company-, subsidiary-, or facility level

GP green project	Vendor Management	4 <sup>2</sup> 0 Ø
Supply Chain	Create Custom Survey	
🔊 Dashboard		
⑦ Reports	Detail     Distribution       Survey Name     Select vendors or vendor categories to distribute this survey	urvey to
Vendor Management	Data Section Survey Year	
	Social ~ 2022 ~	
	Questions Question text	
	Does your company complete an annual management DEI survey?	
	B No Describe the file you are requesting	
	2 Please upload a copy of your company's employee handbook	
Scott Howard	Add another question  CANCEL SAVE SAVE AND	

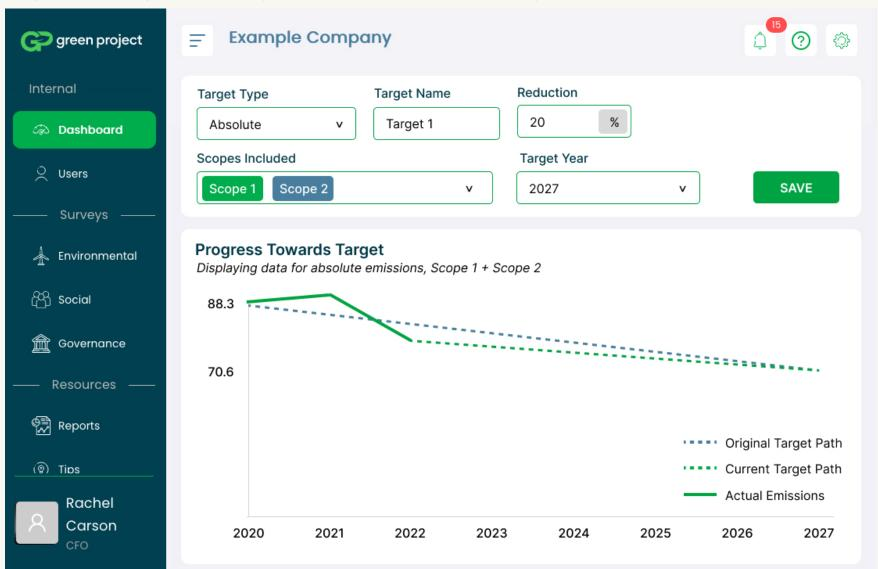
#### **Carbon Reduction Tracking (1 of 2)**

Target-Setting Overview - define and manage emissions reduction targets at the company-, subsidiary-, or facility level



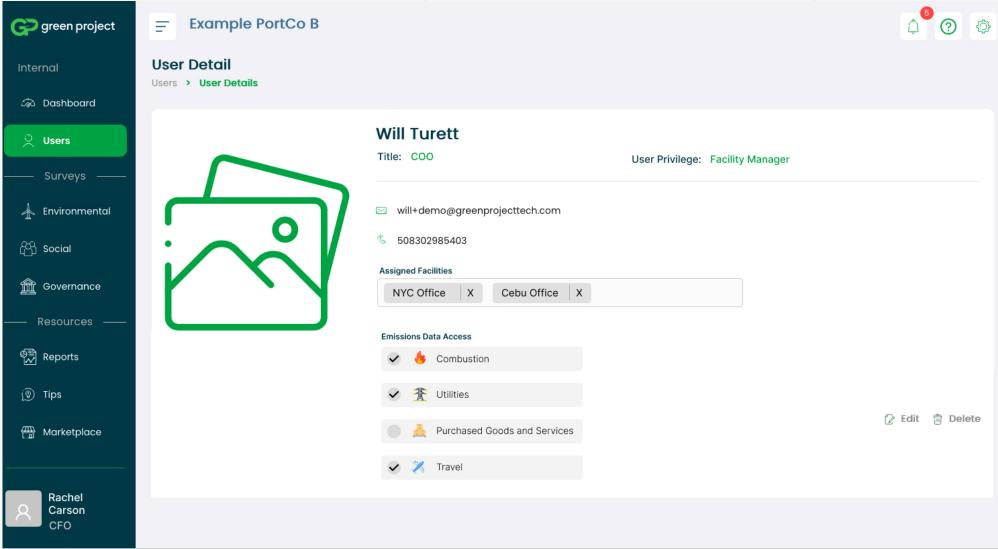
#### **Carbon Reduction Tracking (2 of 2)**

Target Forecasting - monitor progress towards carbon reduction targets over time



#### Facility Management (1 of 4)

<u>User Account Creation</u> - invite a new user to Green Project and determine which facilities they will manage and have access to



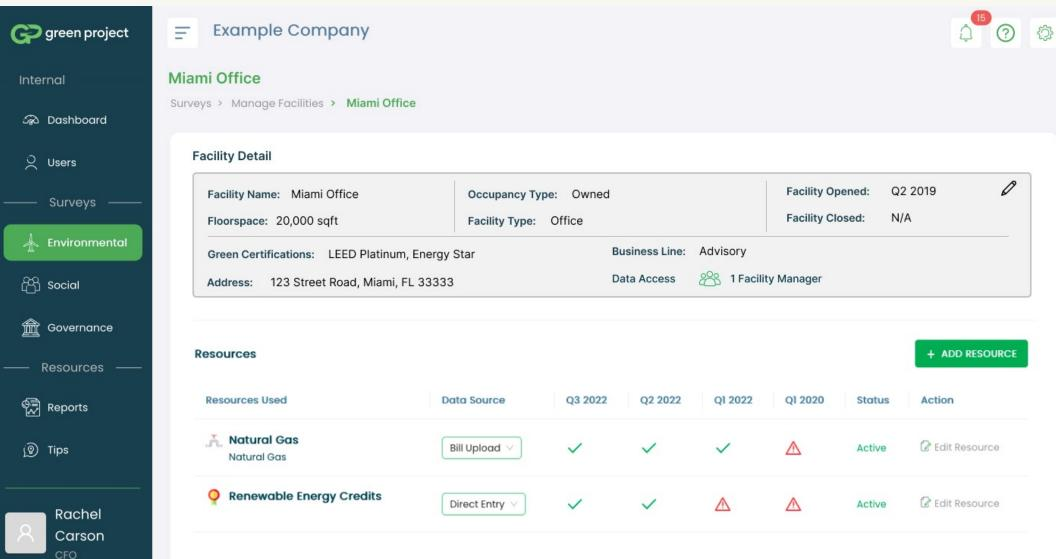
#### Facility Management (2 of 4)

Facility Creation - track your facilities in Green Project and provide detail on its location, size, green certifications, and data managers

GP green project	Example Company		
Internal	Miami Office		
<i>ିଲ</i> Dashboard	Surveys > Manage Facilities > Miami Office > Edit Facility Details		
ଠି Users	••• Facility Name & Occupancy Facility Name *	Facility Type	Occupancy Type *
Surveys	Miami Office	Office v	Owned v
🛓 Environmental	Floorspace * Units *		
ကြို Social	20,000 Sqft v		
Governance	Business Line     Building Green Certificat       Advisory     v	Energy Star X	v Data Access
	☐ Dates Facility Opened → Facility Closed —		
j   Tips	© Location		
Rachel	Facility Address	ZIP/Postal Code *	Country *
Carson	100 Street Road, Miami, FL	33333	United States v

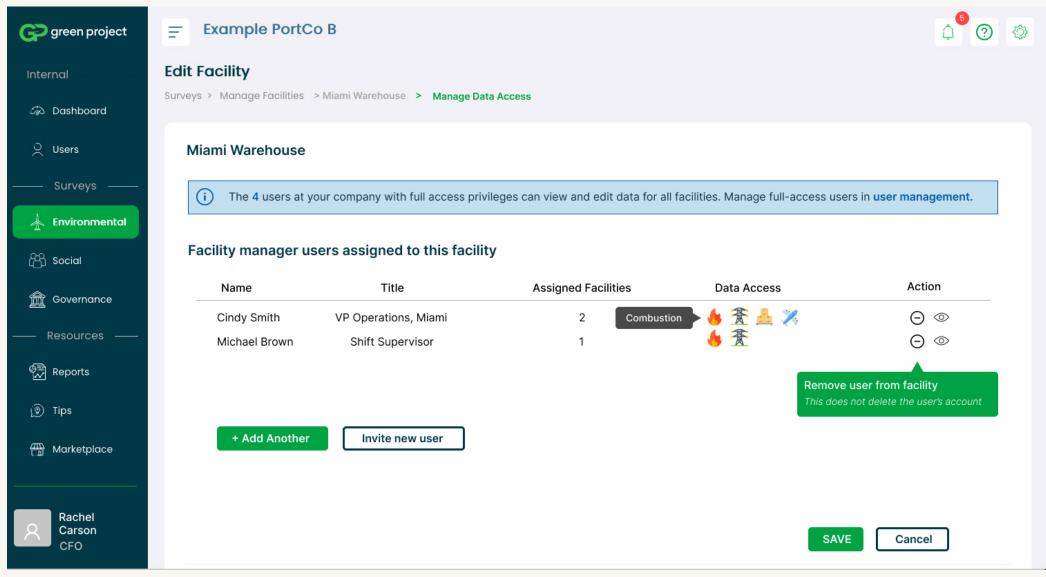
#### Facility Management (3 of 4)

Facility Resource Management - add all utilities/fuels used at a facility, choose a desired data approach, and track data gaps over time



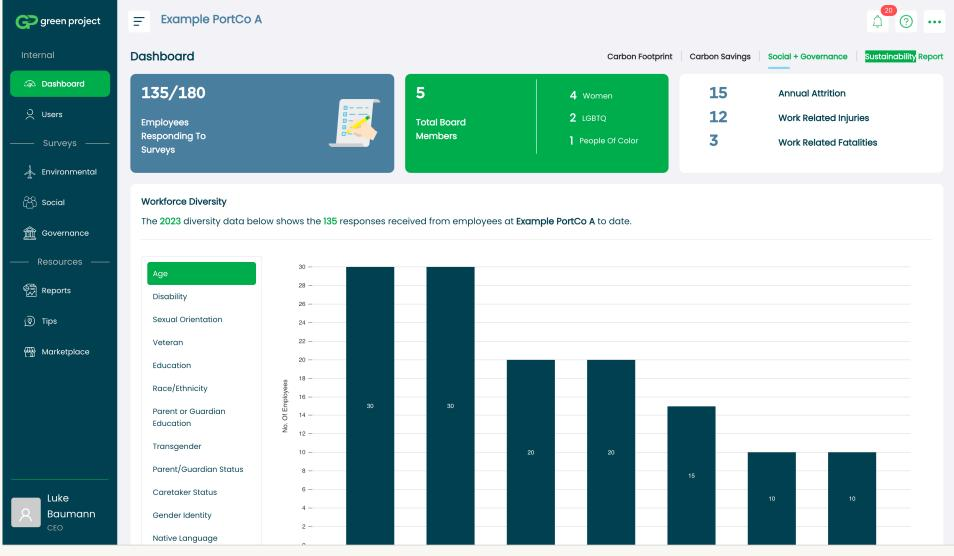
#### Facility Management (4 of 4)

Facility Account Permissions - view, edit, or add the accounts which are permissioned to a specific facility



#### **Social and Governance**

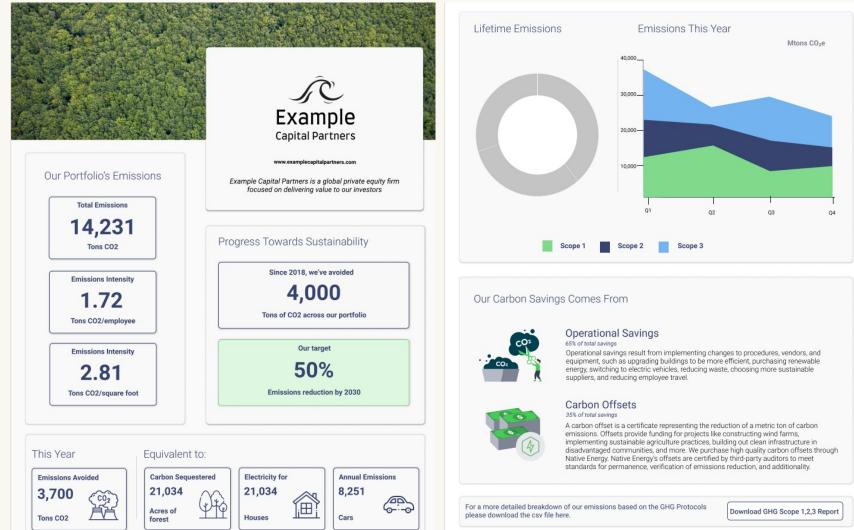
Social and Governance Surveying and Dashboard – create your own custom surveys or use our industry-aligned templates



# Appendix B Sample Reports

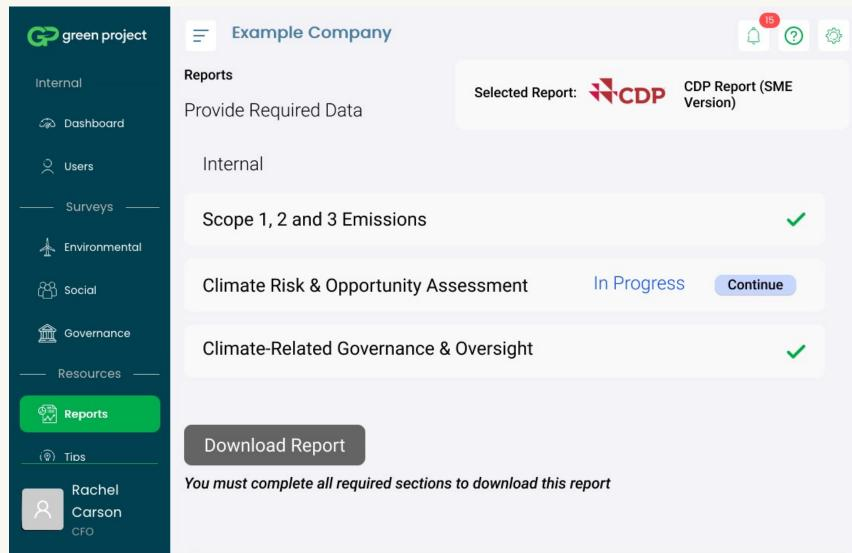
#### **Custom Sustainability Reports**

Marketable ESG reports for employees, consumers & investors, to download and post on company websites



#### **Example Supply Chain Report**

**Supply Chain CDP Report,** for review and submission to B2B purchasers mandating supplier emissions assessments





## Thank you

- info@greenprojecttech.com
- **(**) 888-585-1979
- greenprojecttech.com

