# GFN/[M]ALL

### **SMART MANAGEMENT STORES TURNOVER**





## [M]MALL

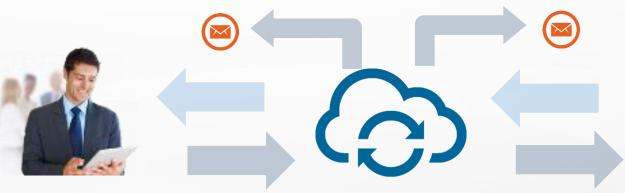
Web-mobile platform dedicated to store and mall managers.

Simplify and govern data collection from stores

**Empower value added services** supplied by the shopping center

> Data Quality & Process Efficiency

### **SMART MANAGEMENT**



**Mall Managers** 

Data segmentation Analysis & reporting Monitoring Dashboards Notification management

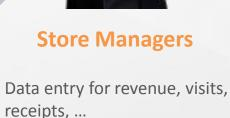
Mall coupons management Totem playlist management Prospect management

#### selegere

Store records and contract Users and groups profiling Access permission & restriction Data centralization and integration

#### Value Added Services

Coupon validation & burning



Historical data monitoring

Mall trends by categories Mall customers by types Mall coupons request for customer segment

### [M] WEB PLATFORM – USER LOGON PAGE

	[M] Sunday, 6 Au	gust 2017, 08:19 AM 💮 Help
	[M]	
	Email Address @	
PROFILED US	ERS TO DIFFERENTIATE APPLICATIONS ACCESS	

SOFUTOR SOLUTIONS GEN Smart Data Collector - v.: 0.1.1

powered by **elegere** 

### [M]ALL – CORE SMART APPLICATIONS

[M]	# Home 🛛 🕈 Domain:   The Mall		Sunday, 6 August 2017, 08:21 AM 🔘 Help 🔺 Admin User					
=	+ Add Application + Add Folder	<b>₽</b> Refresh	<b>##</b> To	ile 🔲 Grid	Order By: Color -	LE ASC filter	×	
&	省							
	ANAGRAFICHE	NEGOZI			GESTIONE INPUT FATTURATO	REPORT	rs	
٢	15 Items	<b>/0 ₽ ≎ ₫</b> 🛱	<b>/0 ₽ ≎ ₫</b> ©	۶	<b>8 - * *</b> * ©	۶œ₽¢	<b>ů</b> (C)	
	PERSONALE NEGOZI	SEGNALAZIONI	CLIENTI		GESTIONE PROSPECT			
	╱᠐╻᠅᠐□	≁ 0 ∎ ♦ ₫ C	× 0 • • • 0 ©	P	0 <b>•</b> • • 0			

### SMART APP FOR EACH ROLE INVOLVED IN THE PROCESS

SOFTWORE SOLUTIONS GEN Smart Data Collector - v.: 0.1.1

powered by *elegere* 

### ADMINISTRATION PANEL

Domain	+ Create User 2 R	efresh				<b>40 / 186</b> U
Select Domain	Operations	Name	Surname	Email Address	Group	Departments
The Mall 🔹		×	×	×	×	×
Domain Info	C 🖻 🤊 🎧	Name1	Surname1	n.surname@email.com1	Negozio	• 1104185_123a
Name: The Mall Created on: 11/05/2016	C 🖻 🔪 💦	Name2	Surname2	n.surname@email.com2	Negozio	• 1834_72
Licenses for	C 🖻 🦄 📭	Name3	Surname3	n.surname@email.com3	System Administrator	
185 of 250	C 🖻 🔍 💦	Name4	Surname4	n.surname@email.com4	Negozio	• 1104269_205b
	C 🛛 🗛	Name5	Sumame5	n.surname@email.com5	Negozio	• 1104169_143
Users	C 🗈 🧤	Name6	Surname6	n.sumame@email.com6	Negozio	• 1104234_195
Applications	C 🗈 🗛	Name7	Surname7	n.surname@email.com7	Negozio	• 1104249_126
Folders	C 🗈 🍋	Name8	Sumame8	n.surname@email.com8	Negozio	• 1104221_207b
Groups	C 🗊 🔍 🚺	Name9	Surname9	n.surname@email.com9	Negozio	<ul><li> 24326_146</li><li> 24326_207c</li></ul>
Restrictions	C 🖻 🔍	Name10	Surname10	n.surname@email.com10	Negozio	<ul> <li>1104065_26</li> <li>1104065_60</li> </ul>
Layout	C 🖻 🐧	Name11	Sumame11	n.surname@email.com11	Negozio	• 1104183_50
	C 🖻 🐧	Name12	Surname12	n.surname@email.com12	Negozio	• 26706_6
- Arrikansk	C = 1	Name13	Sumame13	n.surname@email.com13	Negozio	• 1104258_197
RS & GROUPS MA	NAGE	vient	Sumame14	n.surname@email.com14	Negozio	• 1103944_174
and the second	0 / 00	Name15	Sumame15	n.surname@email.com15	Negozio	• 25873_139a

SOFU/OPE SOLUTIONS GEN Smart Data Collector - v.: 0.1.1

powered by *elegere* 

【用用//

### ADMINISTRATION PANEL

🚺 🛪 Home 🛛 😁 Domaiı 👔	The Mall	Sunday, 17 Septemb	er 2017, 01:23 PM	lelp 🐣 Admin User
Domain	FATTURATO X Save Changes CRefresh			3 / 20 Application
Select Domain		Amministratore II Centro	Negozio	Controller
The Mall	REPORT FATTURATO	0	•	•
Domain Info Name: The Mall	SBLOCCO FATTURATO	0	•	•
Created on: 11/05/2016	INPUT FATTURATO	⊘	0	0
Licenses for 186 of 250	INPUT PERSONALE	٢	•	•
100 01 200	INPUT SEGNALAZIONI	0	•	٢
Users	FREQUENZA INPUT	٢	0	0
Applications	ATTIVAZIONE INPUT	•	•	•
Folders	INPUT FATTURATO	0	0	0
Groups		-	-	
Restrictions				
Layout				

### APPLICATION PERMISSION & RESTRICTION FOR USER GROUPS

SOFUTIONE SOLUTIONS GEN Smart Data Collector - v.: 0.1.

owered by **elegere** 

### **STORE USER -** SMART APPLICATIONS

	🚺 🖌 Home 🛛 😤 Domain: The Mall			Sunday, 6 August 2017, 11:3	13 AM 🔮 Help 🔺 UserShop1 🗸
			Tile 🖽 Grid	Order by: Creation Date -	DESC Filter X
	<b>A</b>				
	E INPUT FATTURATO	MALL TRENDS	MALL COUPONS		
0.0	0 - * t C	0 <b>•</b> • • • •	0 • • • 0		
			COMING SOON		
					_
STORE REVEN	JE INPUT AN	ND MALL VA	ALUE ADDI	ED SERVICES	
A A					
	software solutions GFI	N Smart Data Collector - v.: 0.1.1	1		powered by <b>elegere</b>

### STORE REVENUES INPUT SMART APP

[ <mark> </mark>	<u>/</u> ]	28							
=		III Table	• 🗨	▦	E				▦
E	Save changes X Cancel Changes								
		Codice Univ	лосо	~	Num. Locale ~	Insegna ~	Categoria ~	Sotto Categoria ~	
4		4094_79			79	SHOP 1	Salute e Bellezza	Bellezza	
-		1834_120c			120c	SHOP 2	Salute e Bellezza	Salute	-

### MANAGERS CAN ACCESS ONE OR MORE COMPANY'S SHOPS

► ► 20 ▼ items per

1 - 1 of 1 items 🛛 🖒

5

### STORE REVENUES INPUT SMART APP

		Codice	Univoco	~ Nu	ım. Locale	<ul> <li>Insegna</li> </ul>		<ul> <li>Categoria</li> </ul>	~	Sotto Categoria	~		
4		4094_7	79	79		NYX		Salute e Bell	ezza	Bellezza			^
	F	atturato											
			Anno	Mese	Fatt. IVA 22% (L	Fatt. IVA 10	Fatt. IVA 4	Tot. Lordo	Fatt. IVA Esente	N° Scontrini	N° Ingressi	Stato Inserimento	
		Ĩ	2017	Luglio	126.522,92	0.00 €	0.00 €	126.522,92 €	0.00 €	0.00 €	0.00 €	Da Confermare 🔹	^
		ľ	2017	Giugno	90.391,00€			90.391,00€		4511	12256	Da Confermare Confermato	ш
		Ĩ	2017	Maggio	92.729,00 €			92.729,00€		4406	11715	Confermato	ш
		ľ	2017	Aprile	118.276,10 €			118.276,10 €		6066	14089	Confermato	
		ľ	2017	Marzo	103.751,00 €			103.751,00€		5255	11667	Confermato	
	0	<i>C</i> 2	2017	Fobbraia	02 14E 00 E			02 1/E 00 E		NOCN	10200	Conformato	-
	H	4 1	2 3	• • •	10 • items per page							1 - 10 of 22 items	Ċ
	_	400.4 7	20	70		ADV/V							- 1
4		4094_7	79	79		NYX		Salute e Bell	ezza	Bellezza			

▲ 1 ▶ ▶ 20 ▼ items per page

INSERT &

### STORE REVENUES INPUT SMART APP

[M]	INPUT FATTURATO	1	2 😒
			Œ
Save changes X Cancel Changes			
Negozio 🗙 🛛 Fatturati 🗙 🗞 Attachments 💽	+ Details -		
Input Fatturato			
Stato Inserimento	Anno	Mese	Fatt. IVA 22% (Lordo)
Da Confermare 🔻	2017 🔻	Marzo 🔻	19,000.00 €
Fatt. IVA 10% (Lordo)	Fatt. IVA 4% (Lordo)	Tot. Lordo	Tot. Netto
100,000.00 €	0.00 € *	123.560.00 € 4	106.482.86 €
Fatt. IVA Esente	N° Scontrini	N' Ingressi	
4.560.00€ ◆	6019	55265	

### INSERT & CONFIRM REVENUE BY INPUT FORM



### MOBILE REVENUE DATA ENTRY

SHOP 1 - Luglio 2016

#### FATT. IVA 22% (LORDO)

13.894.92 €	۸
13.094.92 0	•

#### FATT. IVA 10% (LORDO)

0.00€	
0.00 €	•

FATT. IVA 4% (LORDO)

0.00€

۸

•

FATT. IVA ESENTE

55.152.00 €

N' SCONTRINI

437

### STORE MANAGERS CAN SUPPLY INFORMATION BY [M] MOBILE APP

### MALL ADMIN - SMART APPLICATIONS

C Refresh		III Tile	Grid Order By: Color -	ASC filter
*				
NEGOZI		GESTIONE INPUT FATTURATO	REPORTS	PERSONALE NEGOZI
/ O 🕈 🗘 🗋	/ O 🖬 🗘 î 🗋	× 🕯 🖬 🏶 🛍 🗋	× 0 🖬 🗘 🗋	≁ 8 ∎ † † 🗋
SEGNALAZIONI	CLIENTI	GESTIONE PROSPECT		
/ O 🖬 🕸 🗇	» 🥕 🕄 🖬 🗳 🛍 🗋	/ 8 🖬 🔅 🖻 🖓		

### SMART APP FOR EACH ROLE INVOLVED IN THE PROCESS

SOFTWORE SOLUTIONS GEN Smart Data Collector - v.: 0.1.1

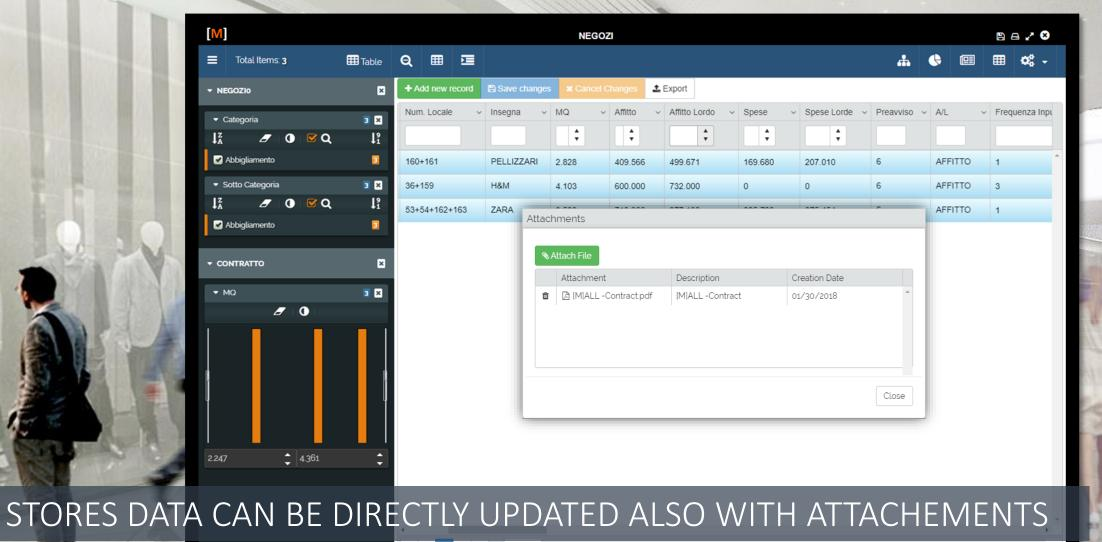
powered by **elegere** 

### STORES SEGMENTATION AND ANALYSIS

	[M]	NEGOZI	🖺 🖨 🎤 😣
	Total Items: 29	roperties	♣ € @ ⊞ ≪ -
	▼ NEGOZIO	Q Filter properties	
		X Azienda Contratto	▲ Altre Info Negozio
CARD THE AND		Categoria Totem (187)     Cliente SAP (187)     Frequenza Input Fatturat.	Primo Anno Input (187)
		Sotto Categoria Totem (1     Stato (187)     Num. Locale (199)	Primo Mese Input (187)     Stato INPUT (187)
		Insegna (199)         Insegna (199)           Descrizione IT (199)         Preavviso (199)	Stato Visibilità (187)
4 3 4		Descrizione EN (199)	Stato Visibilità (187)
		Affitto (199)         N. Unità (199)           Affitto Lordo (199)         N. Locali (199)	Ordinamento (199)     Data Inizio Contratto (199)
	▼ MQ 29	Spese (199)     Piano (199)	Data Fine Contratto (199)
	<b>a</b> 0	Spese Lorde (199)	Link a logo (199)
		+ Contatti Negozio	
		Tel. Neg. 1 (199)     Tel. Neg. 2 (199)	
		Cell. Neg. 1 (199)	
Sills		Cell. Neg. 2 (199)	
-	15 🔶 610	Email Neg. 1 (199)     Email Neg. 2 (199)	
MALL MANAG	GERS CAN E	XPLORE AND ANALYSE STORE INFC	RMATION

12

### STORE INFORMATION UPDATE



H I F H 20 T items per page

1 - 3 of 3 items 💍 🖒

### SMART WORK SESSIONS

🚺 👫 Home 👹 Domain: The N	fall		Sunday, 6 August 2017, 11:33 AM	🔾 Help 🔺 UserShop1 🗸
+ New Session				III Tile III Grid
Abbigliamento Scadenza 2020	Store mq 1000-2000	Ristorazione - Preavviso assente		
Stefano Conconi 7 Items	Stefano Conconi 11 Items	Stefano Conconi 3 Items		
🗩 🛍 🏶 🗲 🕞 🗞	🕦 🛍 🌣 < 🗅 %	od 💼 🗢 < 🗋 %		

### WORK SESSION (FILTER AND LAYOUT) CAN BE SAVED AND SHARED

SOFU/ORE SOLUTIONS GEN Smart Data Collector - v.: 0.1.1

powered by **elegere** 

### ADMIN MAIL NOTIFICATION SCHEDULING

	Martina 🖶 Home 🛛 🔮 Domain: II	Centro			ALERT - Message (HTML) what you want to do	፹ −	• ×
		+ Add Job Add Job		gfn@centroilcentro.it 3° ALERT	usershop@mall.com		08/01/2018
	Applications     Storages     Connections     Scheduler	Select the job Email to Shop Group by Clas Job Settings Email Comp		Gentile Operatore, alla data odierna non risulta ancora cario ricorda che l'inserimento del dato di <b>fatt</b>			
		Name: Frequency: Day:	Job Settings Invio secondo avviso Monthly - 7 -	giorno 10 accedendo al portale gfn.centr In caso di mancata comunicazione del da dell'Affittuario una sanzione di euro 250,	à emessa a carico		
		Hour:	08 : 45 AM	✓ Confirm X Cancel	• Active 🎄 🏛 🕨	T	
MALL MANA		S GFN Smart Data Collect		OR INPUTING	powered by <b>elegere</b>	2°	-

### STORE INFORMATION INPUT CHECK

	[M]		RE	PORT FATTURATO							8820
1000		Reports Fatturato Negozi 🔫									e <b>*</b>
	Anno: 2017	▼ Mese:	Luglio								View Report
	Categoria: Abbiglia	mento, Accessori, Arte e Rega 💙 Stato Sot	iomissione: All								
	14 4 1 of 1	Find   Next	🔍 • 🚯 🚦								
	[M] F	atturato per Insegne - I	uglio 2017							e sottomessi ma non sottom ora inputati	ossi 🔒
						orto 🗘	Totale 🕏	Totale 🗘	Numero 🗘	Numero 🗘	Stato
	Negozio 🗘	Insegna 🗘	Cliente 🗘	Categoria 🗘	GLA M <sup>2</sup> 🗘 🤅	sente	Lordo	Netto	Scontrini	Ingressi	Sottomission
	25375_74a	SHOP 1	COMPANY 1	Abbigliamento	87		67.714,56	55.503,74	2.115	36.370	٠
7 1 1 1 1 1 7	1102858_186	SHOP 2	COMPANY 2	Abbigliamento	161		214.708,96	175.990,95	3.965	42.461	٠
<ol> <li>1000480.</li> </ol>	21966_83	SHOP 3	COMPANY 3	Abbigliamento	87		332.951,00	272.910,66	10.873	77.204	٠
1	1100003_85	SHOP 4	COMPANY 4	Abbigliamento	92			0,00			•
42.	1104182_144	SHOP 5	COMPANY 5	Abbigliamento	215		100.442,02	82.329,52	2.051		•
	1100302_82b	SHOP 6	COMPANY 5	Salute e Bellezza	78		68.331,34	56.009,30	3.030		•
	33415_65	SHOP 7	COMPANY 7	Accessori	146		204.048,22	167.252,64	6.247	54.908	•
	1103701_7	SHOP 8	COMPANY 8	Casa	665	0,00	97.380,77	79.912,25	8.413	0	•
Constant She	37363_88	SHOP 9	COMPANY 5	Accessori	112		127,19	104,25	1.143		٠
	1104237_208	SHOP 10	COMPANY 10	Ristorazione	189		140.905,85	128.096,23	27.488		•
	1834_113a	SHOP 11	COMPANY 11	Ristorazione	31		107.003,19	97.275,63	30.522		•
10 0 15 W	1104306_201	SHOP 12	COMPANY 12	Ristorazione	70		58.495,81	53.179,21	4.885		•
144-12 1 1 1 mm	1104241_115+116	SHOP 13	COMPANY 13	Ristorazione	32			0,00			•
	1104264_139b	SHOP 14	COMPANY 14	Abbigliamento	130			0,00			•
A CONTRACTOR OF	1104001_184	SHOP 15	COMPANY 15	Abbigliamento	178		127.863,48	104.806,13	1.801	15.875	•
	1103369_156+157	SHOP 16	COMPANY 18	Abbigliamento	502		458.881,26	376.132,18	6.335		•
	1104202_24	SHOP 17	COMPANY 17	Giochi e Accessori per l'infanzia	414	677,44	289.473,34	236.717,95	11.645		•
and the second second	1104049_196	SHOP 18	COMPANY 18	Ristorazione	185		294.904,91	268.076,48	13.467		•
12 1	1104266_108b	SHOP 19	COMPANY 19	Casa	86			0,00			٠
Revenues .	1104211_111	SHOP 20	COMPANY 17	Ristorazione	36		8.036,54	7.299,36	1.329		٠
Cold Control of	5584_22+23	SHOP 21	COMPANY 21	Salute e Bellezza	328		213.307,53	174.842,24	4.208		٠
and the second second	1104232_74b	SHOP 22	COMPANY 22	Casa	123		34.580,00	28.344,26	3.179		٠
	1834_205a	SHOP 23	COMPANY 22	Ristorazione	15		54.283,39	49.348,54	21.721		٠
- Shines	1104009_192a	SHOP 24	COMPANY 24	Gioielleria e Orologeria	115		80.104,26	65.659,23	756		٠
	1104246_87	SHOP 25	COMPANY 17	Casa	163		53.846,77	44.136,70	659		•
JT ST/	ATUS & /	AMOUNT:	S ARE MON	ITORED	BY	ΊN	TER	ACT		REP	OR <sup>®</sup>
	1104238_193	SHOP 29	COMPANY 21	Salute e Bellezza	77		52.117,82	42.719,52	1.147		•
1	23932_37+38	SHOP 30	COMPANY 26	Abbigliamento	2.087			0,00			•
- /	4									_	

### STORE REVENUE TURNOVER ANALYSIS

[M]	REPORT FATTURATO	B 🖨 🖌 3
Reports	Turnover Insegne 💌	@ <b>0</b> ; -
Anno: 2017 Categoria: Abbigliamento, Acc		View Report
4 4 1 of 1 ▷ ▷	Find   Next 😽 • 🛞 🚺	
	over per Insegne - Agosto 2017	

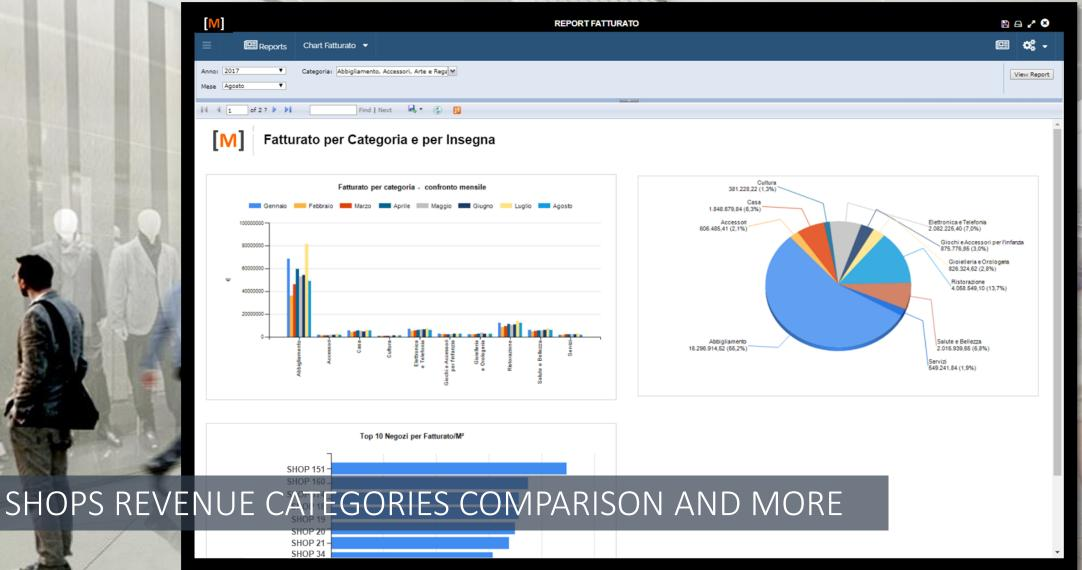
#### Turnover per Insegne - Agosto 2017

							Fat	turato Mensi	le					
	1000					Valo	ri			%Incidenza			Valo	ori
	123	Negozio	Insegna	GLA M <sup>2</sup>	2016	2017	Fatt/M <sup>2</sup>	Var %	Sub.Cat.Merc	Cat.Merc.	TOTALE	2016	2017	CA
		1104295_30	SHOP 1	141	19.456,80	19.703,90	139,74	1,3%	2,6%	0,1%	0,1%	421.227,75	511.850,63	
	San Barris	Uomo	SHOP 2	1.356	710.165,33	761.408,70	561,51	6,7%	100,0%	4,7%	2,6%	11.675.905,25	12.760.979,23	
2.17	200	Totale Abbigliamento		41.592	14.635.742,38	16.296.914,52	391,83	10,2%		100,0%	55,2%		226.841.786,50	
	0.0	1104183_50	SHOP 43	62	43.719,35	41.313,81	666,35	-5,8%	43,3%	6,8%		592.735,23		
	NY II	42907_89	SHOP 51	70	49.876,30	54.009,67	771,57	7,7%	56,7%	8,9%		566.975,45		
	ISA DE LE	Bigiotteria	SHOP 6	132	93.595,65	95.323,48	722,15	1,8%	100,0%	15,7%	0,3%	1.159.710,68		
	1 64	33415_65	SHOP 71	146	137.311,99	135.719,14	929,58	-1,2%	26,6%	22,4%		1.494.718,36		
9.80	323 64	37363_88	SHOP 82	112	78.742,30	122.097,24	1.090,15	35,5%	23,9%	20,1%	0,4%	898.617,03	971.572,91	
	5 14 10 10	1104239_140	SHOP 9	145	102.928,00	73.956,45	510,04	-39,2%	14,5%	12,2%	0,3%	975.920,68	781.421,01	
\$55	100	1104035_51	SHOP 10	70	121.666,90	84.962,80	1.213,75	-43,2%	16,6%	14,0%	0,3%	1.653.868,68	1.588.494,80	
	1000	34821_90	SHOP 111	75	63.373,80	64.779,10	863,72	2,2%	12,7%	10,7%	0,2%	777.114,82	797.385,59	
125	CONTRACTOR OF	29162_133	SHOP 12	129	19.144,10	29.647,20	229,82	35,4%	5,8%	4,9%	0,1%	257.335,50	351.547,71	
	1.000	Borse, pelletteria e valigeria	SHOP 131	677	523.167,09	511.161,93	755,04	-2,3%	100,0%	84,3%		6.057.575,07	5.743.490,32	
	and Dist.	Totale Accessori		809	616.762,74	606.485,41	749,67	-1,7%		100,0%	2,1%	7.217.285,75	6.860.146,57	
	100	1101460_93	SHOP 151	160	83.975,49	82.496,08	515,60	-1,8%	9,5%	4,5%		958.096,87	908.711,35	
16	STATISTICS IN CONTRACTOR	1103701_7	SHOP 160	665	142.764,63	107.180,36	161,17	-33,2%	12,3%	5,8%		1.891.629,97	1.575.895,79	
	101-102	1104246_87	SHOP 174	163	52.359,14	57.940,69	355,46	9,6%	6,7%	3,1%		558.631,85	574.064,90	
	8 - N	26706_6	SHOP 18	352	230.206,82	216.245,96	614,34	-6,5%	24,8%	11,7%		2.786.278,34		
	100-010	36762_9	SHOP 19	1.000	227.319,00	229.334,00	229,33	0,9%	26,3%	12,4%		2.867.326,77	2.894.400,00	
	Photo	23381_55+56	SHOP 20	844	162.441,64	177.286,52	210,06	8,4%	20,4%	9,6%		2.062.191,30		
0	100.00	Arredo casa	SHOP 21	3.184	899.066,72	870.483,61	273,39	-3,3%	100,0%	47,1%			10.489.651,21	
	100	1104266_108b	SHOP 22	86	35.921,22	36.619,90	425,81	1,9%	7,4%	2,0%		544.966,81	485.777,98	
	-	1104232_74b	SHOP 23	123	32.933,00	30.940,00 61 539 50	251,54	-6,4%	6,3%	1,7%		483.434,22	423.057,09 1.244.220.50	
	11 12	11000001_100	SHOP 24	80	00.042,42			-8,8%	12,4%	3,3%		1.263.723,25		
					55.756,66	75.128,09	950,99 576,93	25,8%	15,2%	4,1%		924.268,00		
	$-\Delta$		JALIZED &	F X P		290. 74, 0		-2,4%	58,7% 100.0%	15,7% 26.8%		3.993.022,11	3.988.834,82 7.193.768.21	
				878		493, 101, 19	563,78 104,97	1, <b>2</b> % 17,8%	100,0%	26,8%		7.209.414,39 4.744.119.62		
	ALC: NO.	Winaio o potfood	SHOP 28	4.003	397.234,92	483.194,64	104,97	17,8%	100,0%	26,1%		4.744.119,62		
	1	Vivalo e petfood Totale Casa	SHOP 29	4.603	397.234,92	483.194,64	213.35	17,8%	100,0%	20,1%	1,0%		5.406.696,26 23.090.115.68	

### STORE REVENUE TURNOVER ANALYSIS

	[M]			REPORT FATTU	RATO							88.	
		E Reports Turnover Insegne -											
	Anno: 2017 T		▼									View Repo	
	Categoria: Abbigliamento, Accessori, A	rte e Rega Visualizza sezioni Fatturato Mensile,	ROLLING, Occupan										
	4 4 1 of 1 ▷ ▷	Find   Next 🔍 • 🚱 🛄			-								
	[M] Turnover p	er Insegne - Agosto 2017											
							ROLLING						
					Valor	ri	KULLING		%Incidenza		Occupa	ncv	
	Negozio	Insegna	GLA M <sup>2</sup>	2016	2017	CA/M <sup>2</sup>	Var %			TOTALE	RENT	COST	
7	1104295_30	SHOP 1	141 1%	421.227,75	511.850,63		17,7%	4,0%	0,2%	0,1%	21,7%	27,6	
C. C. D. Street B. C.	Uomo	SHOP 2	1.356 6%	11.675.905,25	12.760.979,23		8,5%	100,0%	5,6%	3,3%	7,7%	9,9	
A COMPANY	Totale Abbigliamento		41.592 2%	215.339.879,98	26.841.786,50		5,1%		100,0%	58,0%	7,4%	9,6	
1 2 3 S 1 1 5 S 1	1104183_50	SHOP 43	62 1%	592.735,23	570.770,46		-3,8%	51,1%	8,3%	0,1%	8,6%	11,0	
ANTONIA DINE	42907_89	SHOP 51	70 2%	566.975,45	545.885,79		-3,9%	48,9%	8,0%		10,5%	12,	
4.570 P. SHEES	Bigiotteria	SHOP 6	132 3%	1.159.710,68	1.116.656,25		-3,9%	100,0%	16,3%		9,5%	11,	
CONTRACTOR OF STR	33415_65	SHOP 71	146 5%	1.494.718,36	1.253.068,30		-19,3%	21,8%	18,3%		10,0%	12,	
	37363_88	SHOP 82	112 4%	898.617,03	971.572,91		7,5%	16,9%	14,2%		9,8%	12,-	
100	1104239_140 1104035_51	SHOP 9	145 3% 70 3%	975.920,68 1.653.868.68	781.421,01		-24,9% -4,1%	13,6% 27,7%	11,4%		14,0% 4,5%	17,9 5,9	
1 1 1 1 1 1 1	34821_90	SHOP 10	75 2%	777.114.82	797.385.59		-4,7%	13,9%	11,6%		8.6%	10,	
	29162_133	SHOP 111 SHOP 12	129 1%	257.335.50	351.547,71		26.8%	6,1%	5,1%		26,9%	34,	
	Borse, pelletteria e valigeria	SHOP 12 SHOP 131	677 7%	6.057.575,07	5.743.490,32		-5,5%	100,0%	83,7%		9,8%	12,	
	Totale Accessori	310F 131	809 1%	7.217.285,75	6.860.146,57		-5,2%		100,0%		9,8%	12,	
	1101460_93	SHOP 151	160 3%	958.096,87	908.711,35		-5,4%	8,7%	3,9%	0,2%	11,4%	15,	
	1103701_7	SHOP 160	665 4%	1.891.629,97	1.575.895,79		-20,0%	15,0%	6,8%	0,4%	13,6%	20,	
	1104246_87	SHOP 174	163 2%	558.631,85	574.064,90		2,7%	5,5%	2,5%	0,1%	13,8%	19,	
	26706_6	SHOP 18	352 7%	2.786.278,34	2.351.211,56		-18,5%	22,4%	10,2%		7,0%	9,7	
10 million (1997)	36762_9	SHOP 19	1.000 8%	2.867.326,77	2.894.400,00		0,9%	27,6%	12,5%		5,9%	9,3	
Contraction of the local division of the	23381_55+56	SHOP 20	844 6%	2.062.191,30	2.185.367,61		5,6%	20,8%	9,5%		12,6%	16,	
Constant (1)	Arredo casa	SHOP 21	3.184 9%	11.124.155,10			-6,0%	100,0%	45,4%		9,6%	13,7	
A DESCRIPTION OF THE OWNER	1104266_108b	SHOP 22	86 1%	544.966,81	485.777,98		-12,2%	6,8%	2,1%		7,5%	11,-	
1	1104232_74b 1100397_109	SHOP 23	123 1%	483.434,22	423.057,09		-14,3%	5,9%	1,8%	0,1%	25,0% 7,4%	31,3	
THE STATE	11000037_100	SHOP 24	00 2 70	1.200.120,20			-1,070	14.6%	4,6%	0.3%	5,4%	7,1	
			$\cap \cap \cap$		VIOV		-0.196			1.0%	4,9%	7,0	
	VF Nactis/cs e Regalo K()	$\Gamma \Pi \Lambda (\neg A \Lambda \Box)$	878 7%	UPA	9 768.2	-RA	-0,1%	00.0	31.1%	1.8%	6,8%	9,1	
							42.204	100.0%	22.4%	1.494	11,3%	12,6	
	44911_41+42	SHOP 28	4.603 6%	4.744.119.62	5.406.696,26		12,370	100,070	20,470		11,370	12.0	
UP3 NE	44911_41+42 Vivaio e petfood	SHOP 28 SHOP 29	4.603 6%	4.744.119,62	5.400.090,20		12,3%	100,0%	23,4%	1,4%	11,3%	12,6	

### **REVENUE STATISTICS** FOR STORES



【田田川



# veSenda

giulio.valeri@softsol.it Mobile +39 320 7219660 s.conconi@vesenda.com Mobile +39 342 7854 295