

Re-defining Employee Engagement & Wellness using Al and Machine Learning

MonAml is built on E42.ai Trusted By Customers and Partners

























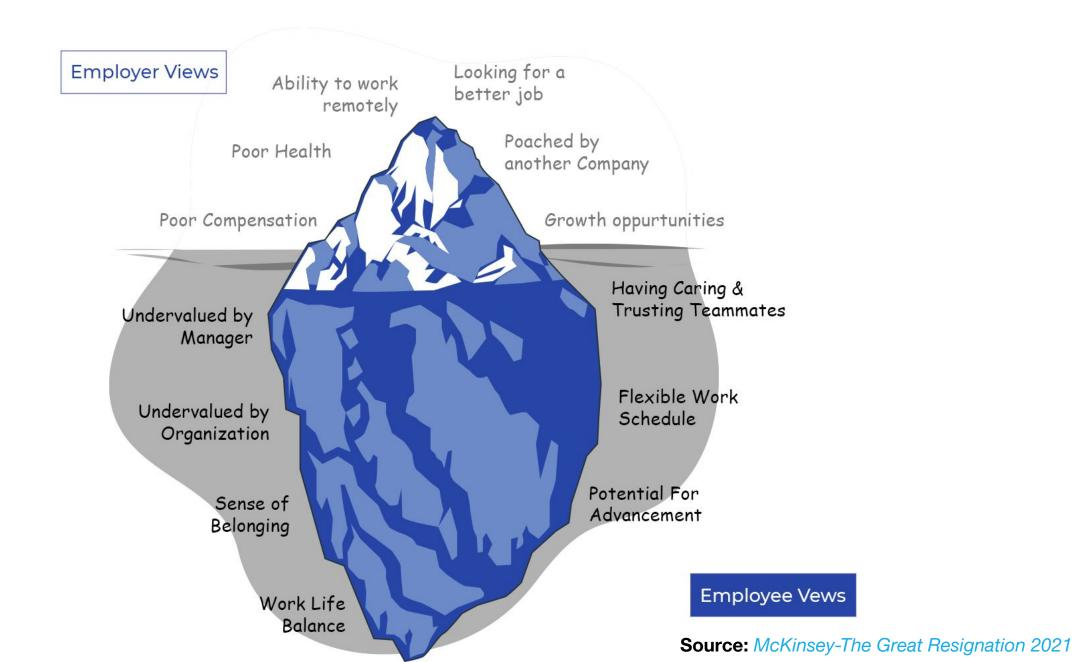




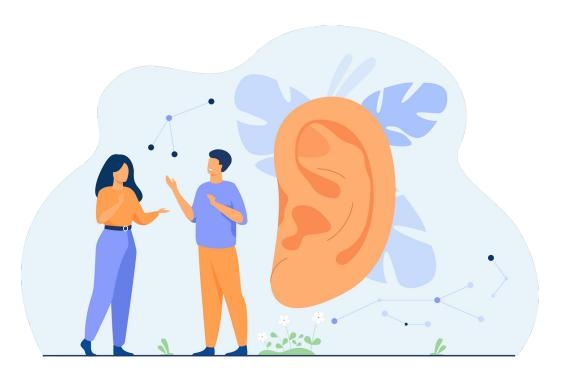


+many more

Reasons behind Attrition



What is missing?





An ear to your workforce's voice

Data driven decisions
To Retain your Top Talent

Leaders don't fully understand why employees are leaving

Introducing MonAml Employee Engagement Bot

MonAml engages with your workforce frequently and understand their sentiment & help them on:

- Mental Wellness
- Financial wellness
- Physical Wellness(coming soon!)
- Professional Development(coming soon!)



MonAml helps **CHROs** to find gaps in culture with data driven facts and thus helping in talent retention.

Conversational Al Bot Available on:











Let's see -

How she works with 3

MonAml solves every issue using the 34 See 1230 makes both leaders & the workforce aware of the problem, accept the problem & urges them to act.

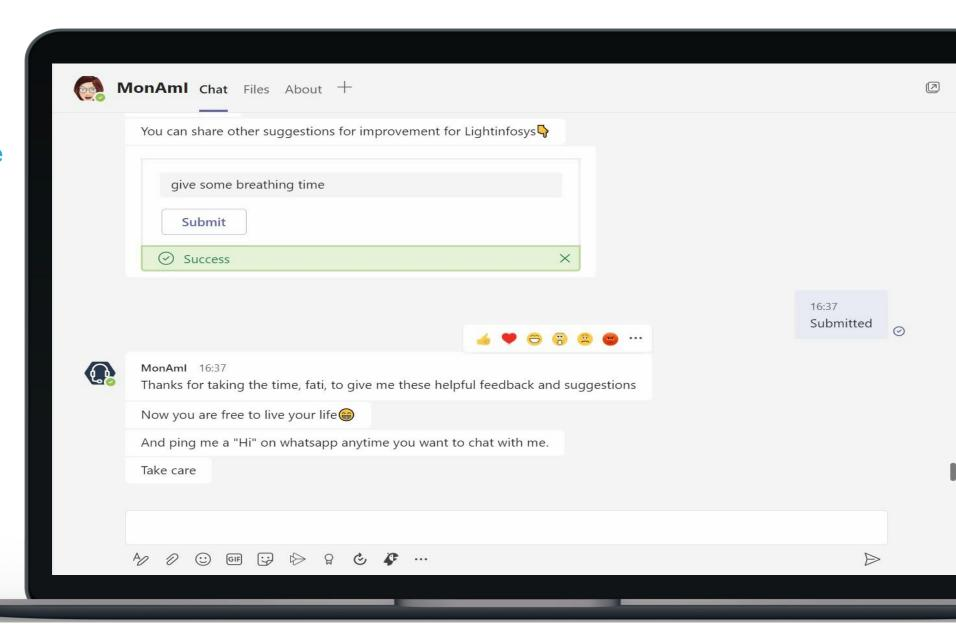


MonAml supporting Mental Wellness with human intervention

1.

1.1 MonAml frequently connects with the workforce and understand sentiment on everything that matters

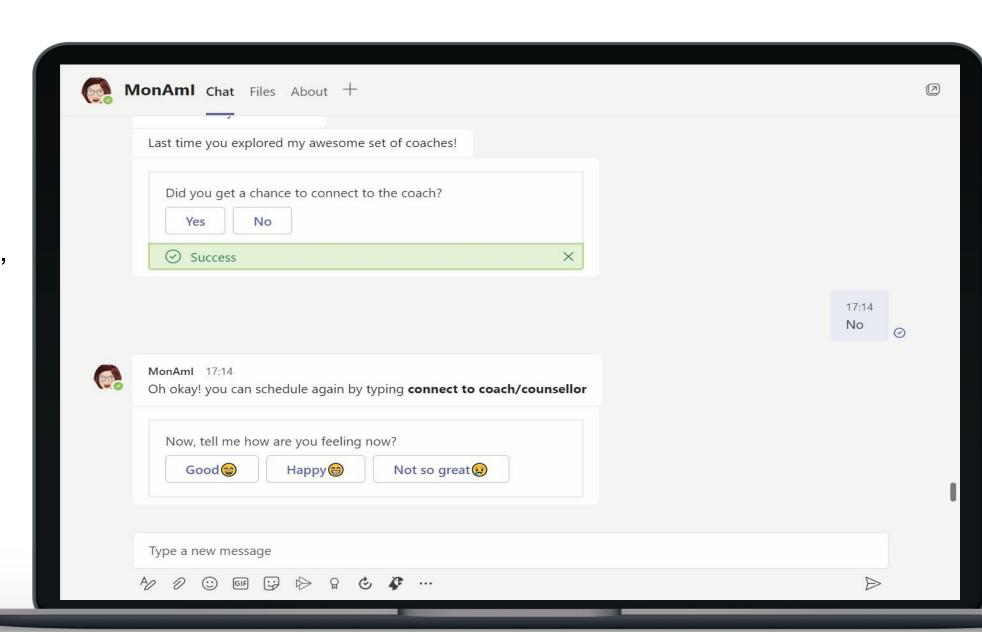
1.2 If employee's mood is continuously negative, Al recommends employees to connect to counsellors and experts for guidance And thus supporting mental Health.



MonAml supporting Financial Wellness

2.

MonAml also guides employees in financial wellness by giving tips, tools, reminders and financial experts connect

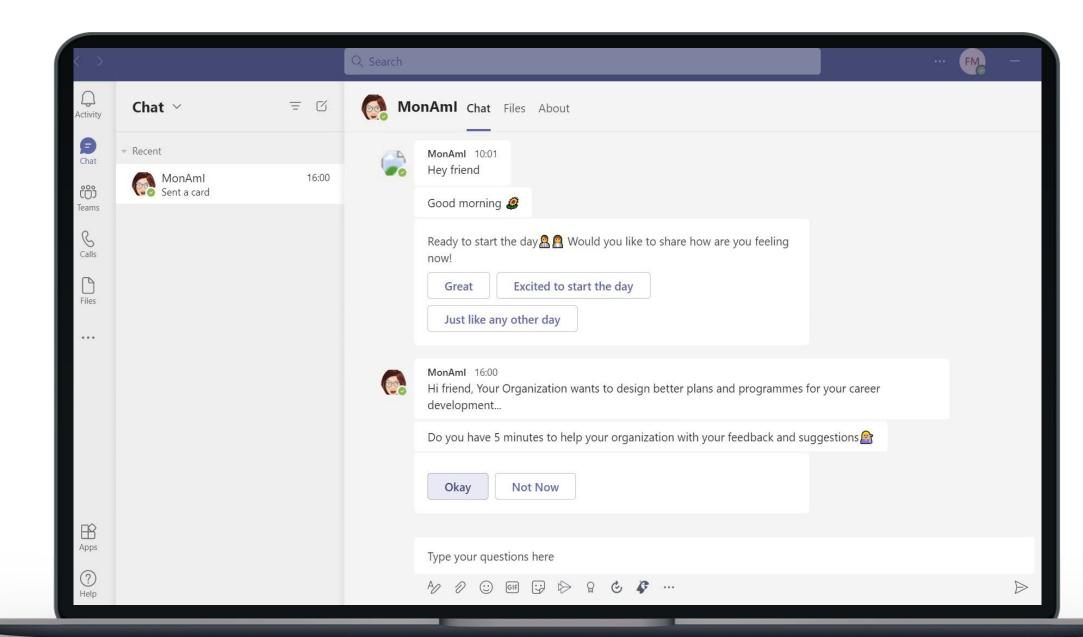


Understand Work Health Index

3.

3.1 MonAml also captures feedback, ideas, issues & challenges.

3.2 Based on score MonAml suggest to connect to Mentors, organizational resources etc.



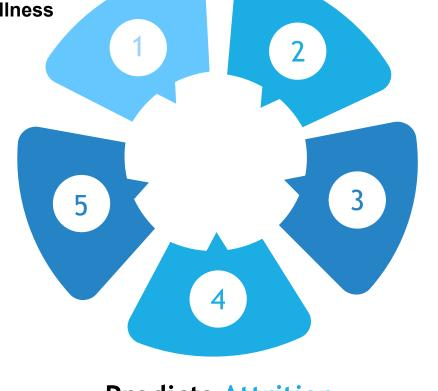
MonAml helps HR Leaders with Predictive People Analytics

HR Analytics & Dashboard

Al based dashboard for betterurstanding the effectiveness of Employee Wellness Programs

Integration with existing wellness Platform/Contract to deliver enhanced Adoption

Enhanced Employee adoption with modern AI & Machine Learning Algorithms



Improved Employee Engagement

Personalized Touch and Interventions and Recommendations

Increase Idea generation

& Feedback

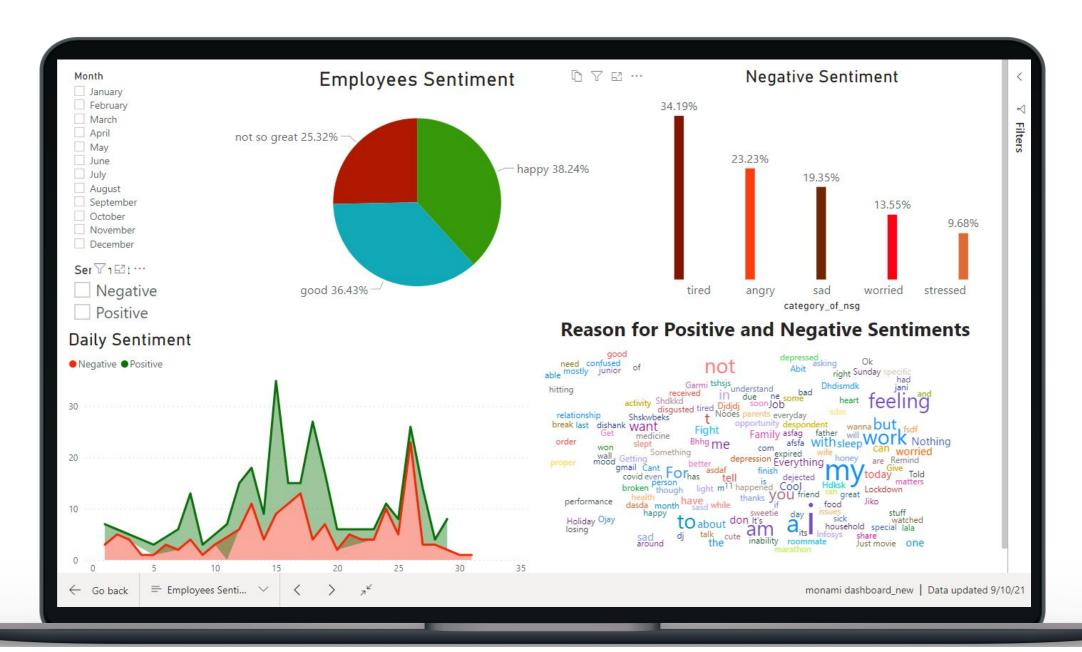
Scaling culture of agility and innovation

Predicts Attrition
Advanced Analytics

Helps HR Leaders with Predictive People Analytics



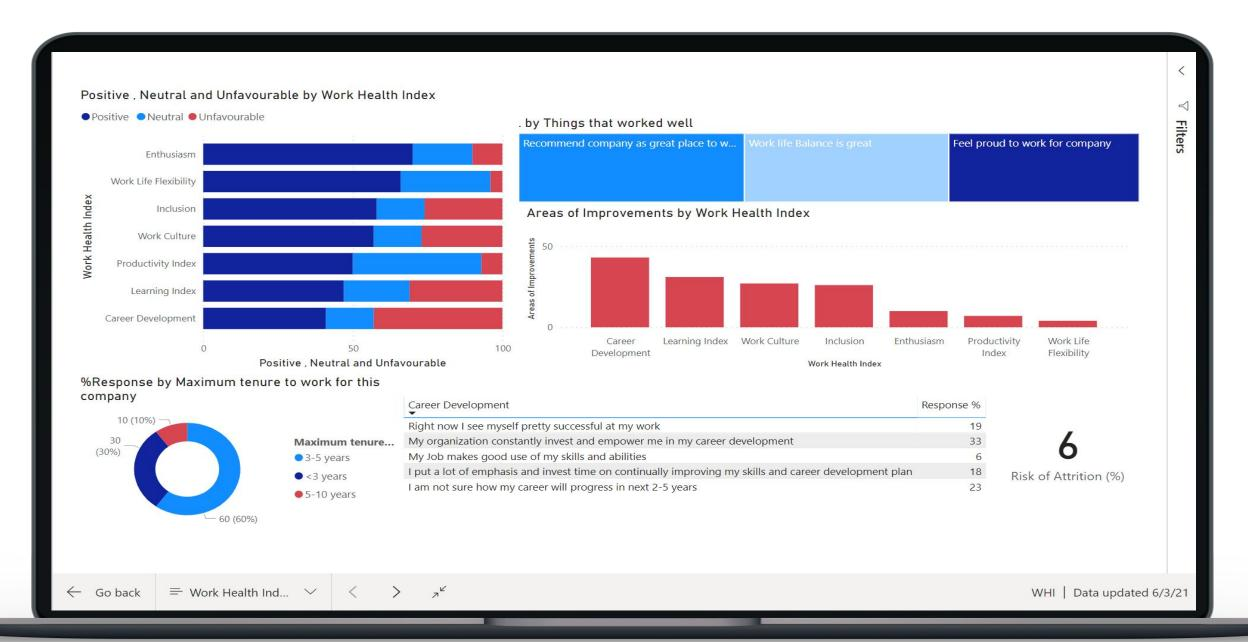
Helps HR Leaders with Employee Sentiment



Helps HR Leaders with Employee Interest Areas



Helps HR Leaders with Work Health Index



Engagement Touchpoints: How MonAml Engages with Employees



MonAmi Vs Employee Engagement Vs Employee Wellness



	MonAmI	Employee Surveys	Employee Engagement	Employee Wellness
Automated Feedback Collection				×
Survey Approach	Not more than 5 questions at a time	Mandatory Survey with 50-100 questions at one go	15-20 questions	Survey Not applicable
Touchpoints with employees	Daily/Weekly	Once a year/half yearly	3-10 times in a year	Reactive – No proactive intervention
Curative and Preventive approach to employee feedback and issues	Collect Feedbacks and provides recommendatio solutions		Only Collect Feedbacks	Only Curative
Mental, Physical and Financial Wellness		×		No Financial Wellness
Coaches, Counsellors, Financial Advisor		×	×	Only Counsellor
HR Analytics and Dashboard		×		
Personal Development Skill Gap Analysis		×		×



Contact Us





Co-founder | MonAml priyanka@monami.coach +91 8867 322919



Marketing | MonAml aditya@monami.coach +91 700544 7217