

Synapse Accelerator

Metadata-driven ELT Framework

Framework Overview

Batch Processing of on-prem or external data sources into the cloud

Currently supports RDBMS or flat file sources

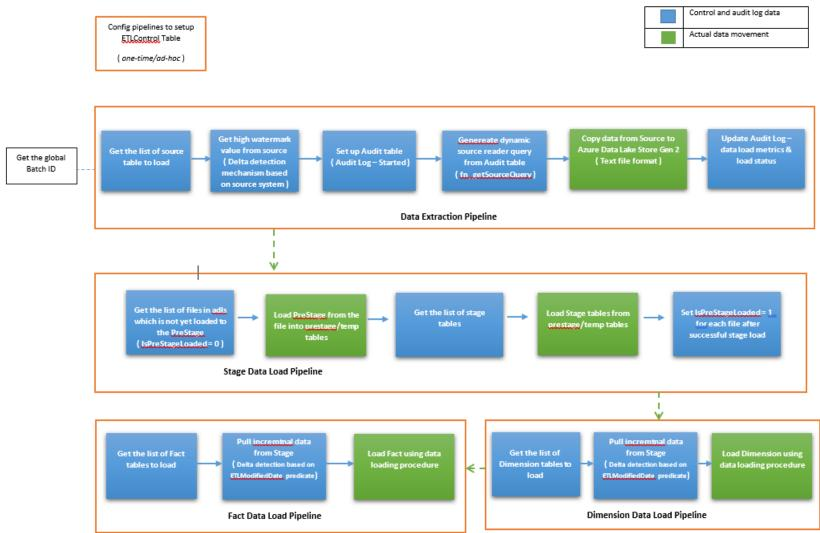
Metadata stored in a config database in Azure

Dynamic ELT pipelines in Synapse

Audit logging of pipeline executions



High Level Process Flow





Config Database

Metadata in CTL schema

This database contains the control objects that dictate the sequence and flow of data from the source, through the bronze, silver, and gold data layers

- Tables (filtered)
 - External Tables

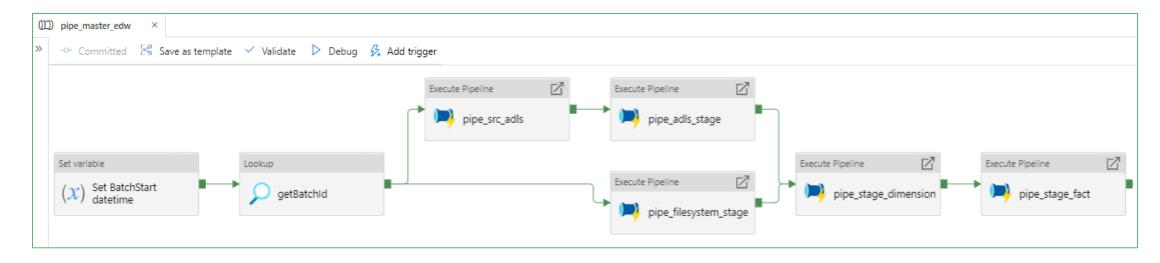
 - 🗉 🚃 CTL.ETLDWAuditLog
 - 🗉 🚃 CTL.ETLLoadType
 - 🗉 🚃 CTL.ETLSourceType
 - E CTL.ETLTableType

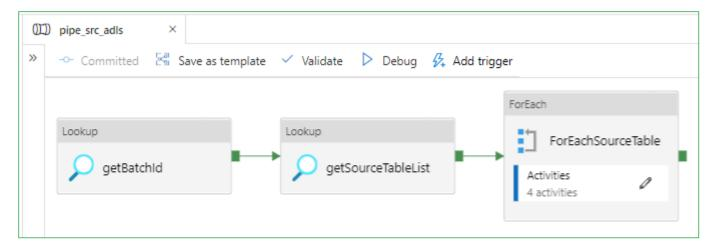
- ☐ Programmability
 - Stored Procedures (filtered)
 - System Stored Procedures

 - CTL.usp_ETLControl_Source_ADLS
 - CTL.usp_ETLControl_Stage_DW



Synapse Pipelines







Metadata Result Set From Lookup

Lookup activity pulls record set from CTL tables, defining source to sink attributes

For-Each loop executes Copy Data activity for each record, running in parallel

ETLControllD	SourceSystem	SourceType	SinkType	Source	Sink	Transform	ColumnMetadata	DeltaDetect
13	AW	SqlSource	Parquet	AdventureWorksLT.SalesLT.ProductModel	dls\raw\AdventureWorksLT\SalesLT\ProductModel\(YYYY)\(MM)\(DD)\ProductModel_*.pq	SqlSourceParquet	*	Predicate
20	AW	SqlSource	Parquet	AdventureWorksLT.SalesLT.Customer	dls\raw\Adventure\WorksLT\SalesLT\Customer\(YYYY\)\(MM)\(DD)\Customer_*.pq	SqlSourceParquet	•	Predicate
28	AW	SqlSource	Parquet	AdventureWorksLT.SalesLT.Address	dls\raw\AdventureWorksLT\SalesLT\Address\(YYYY)\(MM)\(DD)\Address_*.pq	SqlSourceParquet		Predicate
32	AW	SqlSource	Parquet	AdventureWorksLT.SalesLT.SalesOrderHeader	dls\raw\AdventureWorksLT\SalesLT\SalesOrderHeader\(YYYY\)\(MM\)\(DD)\SalesOrderHeade	SqlSourceParquet		Predicate
50	AW	SqlSource	Parquet	AdventureWorksLT.SalesLT.Product	dls\raw\Adventure\WorksLT\SalesLT\Product\(YYYY\)\{MM}\(DD)\Product_*.pq	SqlSourceParquet		Predicate
57	AW	SqlSource	Parquet	AdventureWorksLT.SalesLT.ProductModelProductDes	dls\raw\Adventure\WorksLT\SalesLT\ProductModelProductDescription\(YYYY)\(MM)\(DD)\Pro	SqlSourceParquet		Predicate



Audit Logging

Each data movement is considered a "load"

"Loads" are tied together into a "Batch", which includes all data movements for the end-to-end processing of the master pipeline

Audit logging tracks the statuses and volume of each load, and allows for some limited automated recovery in the event of a failure

ETLBatchId	ETLMaxValue	SourceQuery	RowsInserted	RowsUpdated	RowsDeleted	ETLStartTime	RunTimeInSecond	LoadType	LoadStatus	ErrorMsg	IsLoadSuccess	
1	2021-05-05 16:57:19.043	${\sf SELECT*FROM\;AdventureWorksLT.SalesLT.Customer\;}$	847	0	0	2021-05-05 16:57:50.160	13	Incremental	Completed	NULL	1	
1	2021-05-05 16:59:53.400	NULL	847	0	0	2021-05-05 16:59:53.600	11	Incremental	Completed	NULL	1	
1	2021-05-05 16:58:57.150	NULL	456	0	0	2021-05-05 16:58:57.200	12	Incremental	Completed	NULL	1	
1	2021-05-05 16:57:19.043	${\sf SELECT*FROM\;AdventureWorksLT.SalesLT.Address\;s\;}$	456	0	0	2021-05-05 16:58:00.620	14	Incremental	Completed	NULL	1	
1	2021-05-05 16:58:57.150	NULL	456	0	0	2021-05-05 17:01:18.860	14	Incremental	Completed	NULL	1	
1	2021-05-05 16:59:53.400	NULL	847	0	0	2021-05-05 17:01:23.100	22	Incremental	Completed	NULL	1	

