SECURE COLLABORATION & COMPLIANCE WITHOUT BOUNDARIES

GOVERN365 Director

GOVER **N**365

SOLVE SOME OF THE MOST COMMON SECURITY CHALLENGES WITH GOVERN 365'S VIRTUAL DATA ROOME

VDRs have long been used in specific industries for sharing and distribution of highly sensitive indformation. However, this poses certain challenges for companies using them.



Lack data sovereignity (data must be stored in their cloud)



Proliferation of several encryption technologies (DRM)



Lack productivity features offered in Microsoft 365



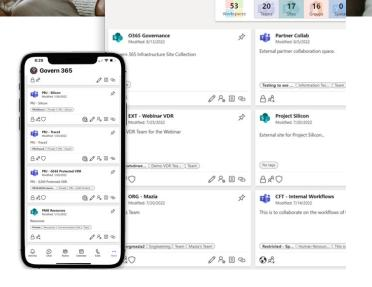
Requires users to learn a solution-specific interface

Govern 365's virtual data rooms are built to work with Microsoft 365 Teams and SharePoint to protect your sensitive information while ensuring data sovereignty.

Govern 365 provides end-to-end automated implementation of DRM technology using Microsoft Purview. Our app allows you to retain your data sovereignty and encryption control without compromising Microsoft 365's advanced productivity capablities so you can collaborate, securely.

> GOVERN 365 IS A PROUD MEMBER OF

Member of Microsoft Intelligent Security Association



WHY GOVERN 365'S VDR?

Govern 365's virtual data room is lean and affordable, offering the essential protection and encryption features that most customers need without all of the feature bloat and expensive pricing of many industry-specific alternatives.

Built on Microsoft Purview, external and internal recipients can safely & securely take advantage of secure collaboration while having data stored in their own repository, having a collaborative experience that allows co-authoring, on both the web as well as applications they already have installed.

Our VDR allows for enhanced searching capabilities, an unlimited number of users that can participate, intellectual property protection where protection is required, and much more!



FEATURES & BENEFITS Leverage Microsoft 365 as a VDR for





00





FINANCIAL TRANSFERS AND FUNDRAISING

DUE DILIGENCE FOR MERGERS AND ACQUISITIONS

INITIAL PUBLIC OFFERING (IPO)

COLLABORATION ACROSS COMPLEX DISTRIBUTED SUPPLY CHAINS



JOINT DEAL MANAGEMENT





BOARD COMMUNICATIONS



SENSITIVE DATA EXCHANGE DURING CLIENT

ENGAGEMENTS

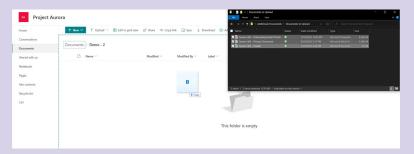


RESEARCH AND DEVELOPMENT

AUTOMATICALLY PROTECT YOUR CONTENT **USING SENSITIVITY LABELS**

Automatically protect uploaded content using Microsoft Sensitivity Labels, while synchronizing label permissions to workspace access control, providing a no-touch content protection system throughout the entire life of the content.

Documents > Demo - 1					
ß	Name \vee	Modified $$	Modified By ${}^{\vee}$	Label $$	
	BoxTest.pptx	A few seconds ago	Megan Bowman	Protection Pending	
X	Copy of Book1.csv	A few seconds ago	Megan Bowman	Protection Pending	
ē	LIT-Vivid-Vision.pdf	1 min ago	Megan Bowman	ProjectAurora	
	Resume.docx	1 min ago	Megan Bowman	ProjectAurora	
	Sales Summary 2.xlsx	1 min ago	Megan Bowman	ProjectAurora	



DRAG & DROP FILES

Easily drag-and-drop files you want to track and protect, or you can also upload them directly from your desktop. You can upload files on the go via Govern 365 from the Teams mobile app into the secured workspace.

COLLABORATE WITH INTERNAL & EXTERNAL USERS

Collaborate seamlessly through secure sharing links, that seamlessly manage content protection for you.

Performing this operation may incur a delay where the second seco	hile
Send link Demo	×
Reople you specify can edit >	
MARK ×	
Add another	\mathcal{O} \sim
(i) MARK is outside of your organization.	
Message	
G	Send
Copy link	
(A) People you specify can edit >	Сору

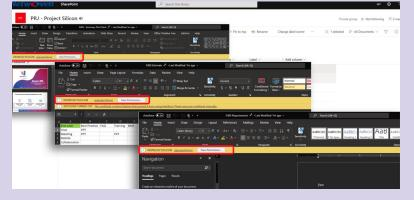


MANAGE USER'S ACCESS & PERMISSIONS TO FILES & FOLDERS

GOVER **N**365

Easily add and manage users and their permissions individually or in groups. Grant users permissions to access a particular file or folder from within the protected worspace.

	Project Aurora Permission Details ×		
	Manage who has access to this workspace.		
Project Aurora - Workspace Manager	Add new user		
Metadata Settings	-		
Selected Template	Add User(s)		
	 Workspace Owner(s) - Full Control 		
Department Area *	Govern365 Integration SA I		
Information Technology (IT)	✓ Tenany Niraj Tenany Qemo.netwoven.com		
Update Metadata	Viraj Bais 🖹 viraj bais@demo.netwoven.com		
Sharing Settings	Varadha Gokul 🖲 Gokul.Varadha@demo.netwoven.com		
Anyone	Ferraz Mark 🗎 Mark Ferraz@demo.netwoven.com		
 New and existing guests Existing guests 	Labeling Service Account 🗃 sv_aip_Jabeling@demo.netwoven.com		
Only people in your organization	 Workspace Member(s) - Contribute 		
haring Domain Restriction Mode	Govern365 Integration SA 🗊		
None	DemoUser2@demo.netwoven.com		
Allow	 Workspace Visitor(s) - Read 		
Block	Govern365 Integration SA 🗐 DemoUser2@demo.netwoven.com		
Update Sharing Settings			

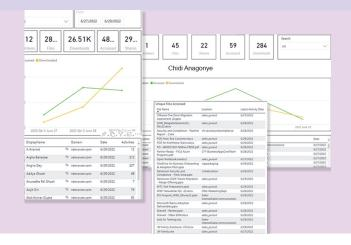


LEVERAGE DOCUMENT CONTENT MARKING

Workspace owners can manage sensitivity label settings such as content marking and expiration settings.

AUDIT USER ACTIVITIES

Workspace owners and admins can review all user activities in a given workspace, including files accessed, downloaded, shared and labeling operations.



READY TO GET STARTED? REQUEST A DEMO!



INSTALL TODAY



