

FeedbackFruits

Group Member Evaluation



Why to organise (Peer) Feedback?



For students (didactic)

- → Activation technique
- → Student responsibility for own learning process
- → Cultivating 21st century skills (Critical thinking/Collaboration)
- → Reflection is key in learning



For teachers (pragmatic)

- Significant time saver for faculty
- → Potential workload reducer for faculty
- Actionable insights into learning process of students



How to build a proper (Peer) Feedback solution?



Group use-cases



Student progress visualizations (learning analytics)



Feedback on deliverables & skills



Allow for in-line feedback



Constructive feedback through criteria & rubrics



Quantitative & qualitative feedback



Feedback on feedback



Relevance of feedback



Extensive grading options



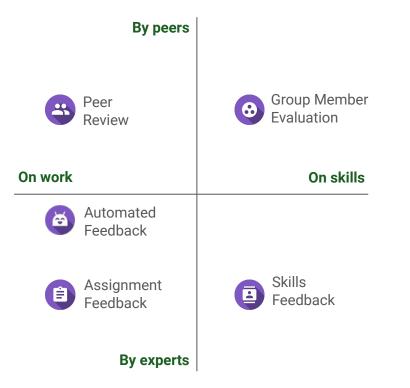
Reviewer & submitter anonymity



Reflection moment



What did FeedbackFruits build for (Peer) Feedback





Feedback on collaboration skills/deliverables/both?



Peer Review



Group Member Evaluation

Pedagogical challenge:

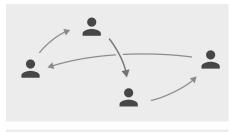
Organizing effective peer feedback on work

Pedagogical challenge:

Evaluating contributions in groups



- → Work individually and review within groups
- or work as groups and review individually




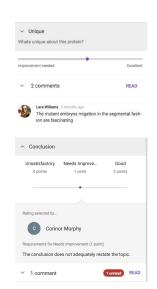




Quantitative and qualitative feedback through:

- → rubric & criteria
- → and mandatory comments

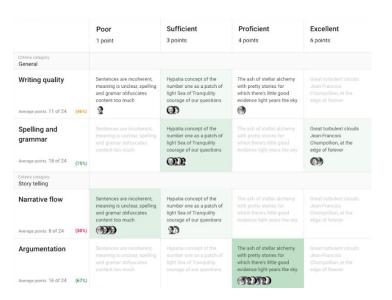






Constructive feedback through:

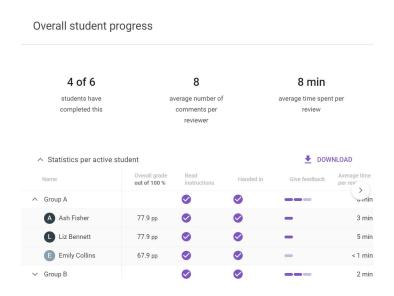
- insights on how students score per criteria
- and quickly finding examples of common mistakes





Monitoring:

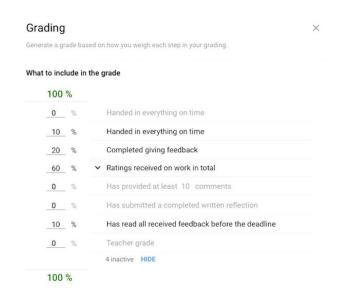
- → Overview for teachers
- → and real-time progress learning analytics





Extended grading through:

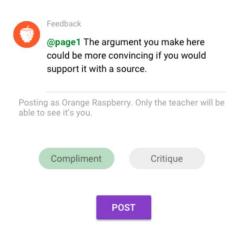
- turning formative in to summative assessment
- assigning weights to partial grades
- → and final grade syncing with your LMS Gradebook



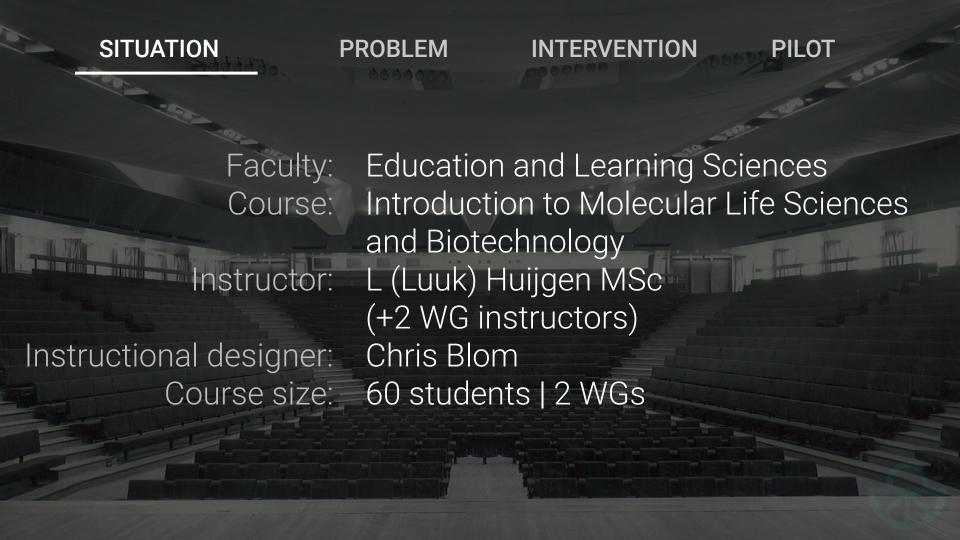


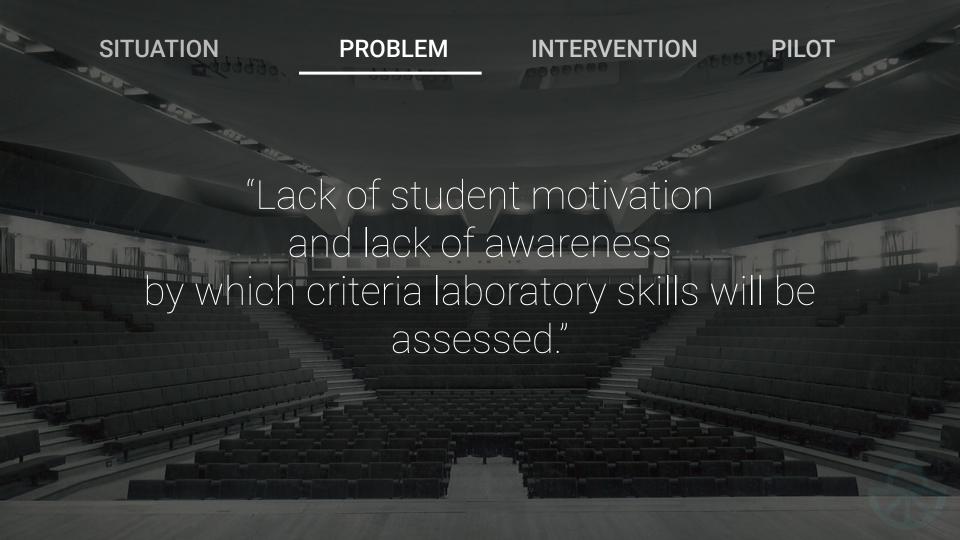
Ensure anonymity through:

- making sure feedback is given anonymously and only the teacher can see the real names
- and holding feedback and release after deadline



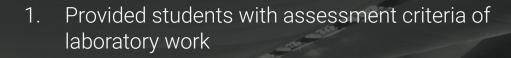






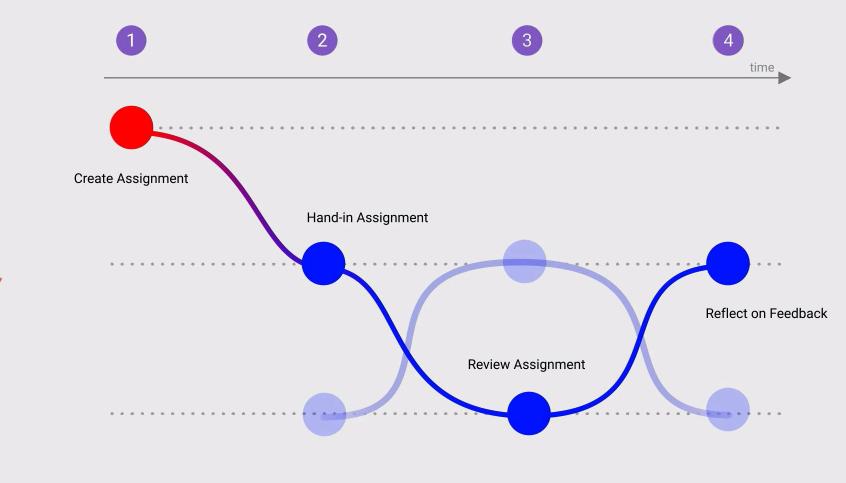


ChrisEducational consultant



- 2. Set up a laboratory activity for students to work in groups
- 3. Configured the FeedbackFruits Peer Review tool to organize a new type of assignment in Blackboard
- 4. Made sure both a video recording of the experiment as draft report were reviewed by students
- 5. Included a summative assessment (incentive) and published feedback grades to Blackboard grade-center





TEACHER

CLASS

STUDENT

The pilot results were inspiring:

- Students were more motivated knowing their peers would evaluate & grade their skills
- Students better reflected on their laboratory skills
- Instructors could better address common misconceptions
- 90% of students engaged in activity + higher survey results