GOVERNIMENT PERFORMANCE MANAGEMENT ANALYTICS

Solution Example Mint Group





Trends and Drivers

Transforming government in a data-driven world

8ZB

of data predicted by 2016 37%

of data made useful if tagged and analyzed



40B

devices will be connected to the internet by 2021





Digitally Enabled Government Journey

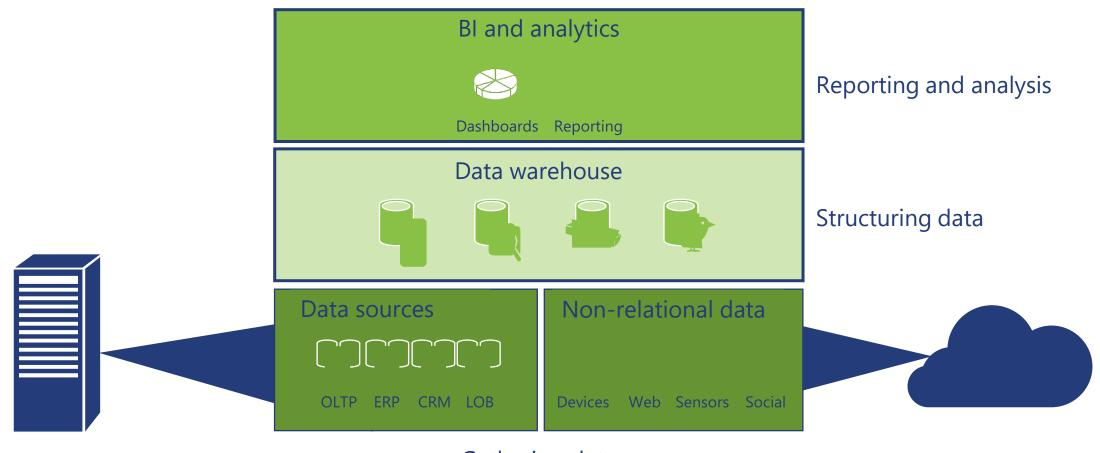






Creating Insight can be overwhelming





Gathering data

But what if DSD could:

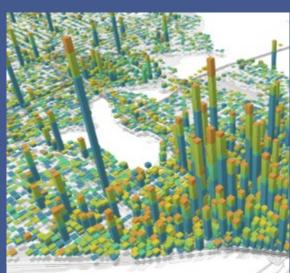


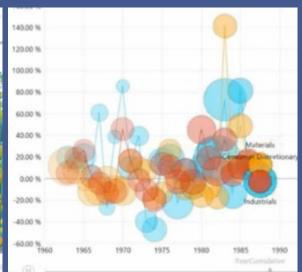
















Gather insight about your business from any source?

Visualize that data and create new insights?

Use this insight to better understand your business?

Visualize data across devices, in both online and offline mode?







Easily discover and analyze diverse data across disparate repositories

Share data and collaborate with colleagues while maintaining IT governance

Empower users to gain deeper insights through familiar tools

Develop richer experiences by interacting with data in new ways



Provide enriched reporting solutions



• By using the capabilities of an integrated platform (cloud or on-premises)











Visualize, decide, and share with Data Platform

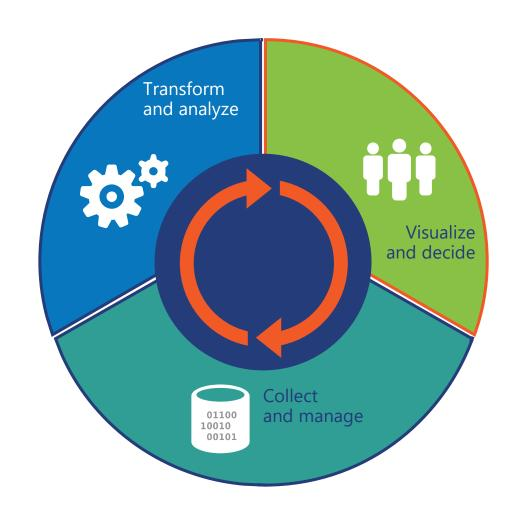


Discover, explore, and combine any size or type of data, regardless of location

Ask questions of data to visualize, analyze, and forecast by using familiar tools

Empower users to make faster decisions, share broadly, and access insights on any device, in both online and offline modes

Develop richer experiences by interacting with data in new ways



Gain new insights through real-time data visualization





Interact with data in new ways



Gain real-time insights through combined data sources



Data Visualization



Collaborate and share data using familiar tools



Visualize data across mobile devices







Identify and access data sources



View and understand data



Use data to predict and improve outcomes



Get results faster



Enhance transparency and accountability with performance tracking



Implement dashboards and KPIs



Make information and results available



Facilitate data sharing and collaboration



Improve productivity



mint

The GPMS Framework



Government-Wide Strategic Planning Framework

- Commitment to improve government performance
- ✓ Identification and updating of strategic direction
- ✓ Strategic outcomes, operational plans, goals, objectives, targets, and KPIs

Performance Management Solution

- Scorecard, Dashboard, & Visualization components
- Analytical tools and Online Analytical Processing
- Centralized data capabilities
- Delivery of regular reports

Stakeholders

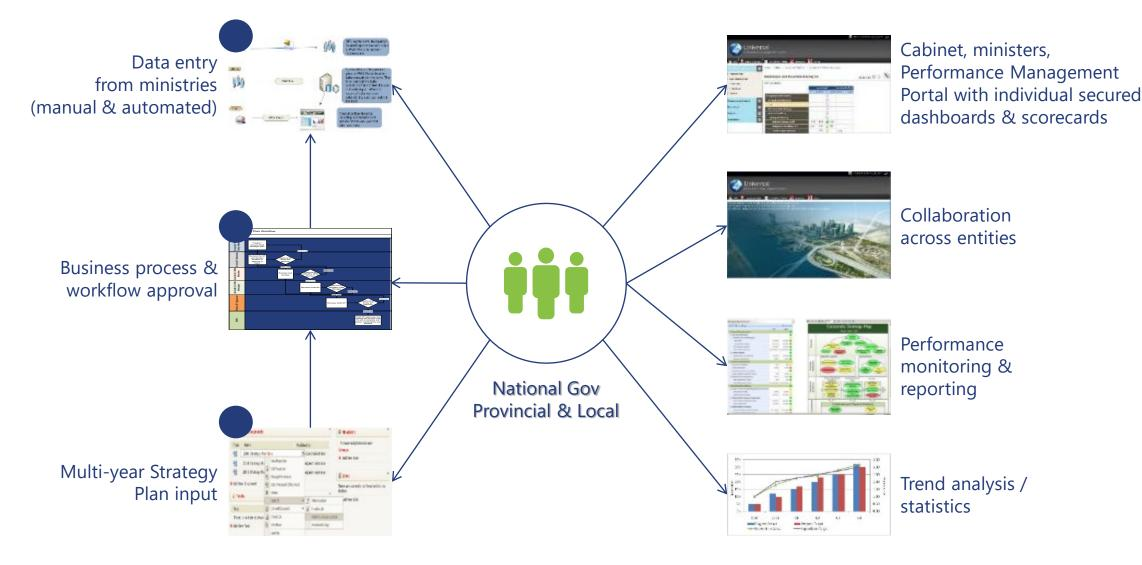
- Government entities (ministries, authorities, departments)
- Public (as applicable)

Future scale as per DSD needs

- Scale for Government Decision Support System
- Designed to cater for current and future needs

Data Platform: Analytics Solution Examples





Key Data Platform, Analytics features



PRESENTATION LAYER

Multi-lingual solution

Internet and intranet

Cross-group collaboration; individual sites for ministries, departments, chairman office

BUSINESS RULES

Business process automation and data entry locking/unlocking

Approval workflow for strategy plans, operational plans, target settings, and actuals

Security at various layers

ADMINISTRATION

Performance management users security management

Reports setup and implementation

SYSTEM FUNCTIONALITY

Large-scale implementations using SQL Server, BI, and Azure

Central repository for all your data

Management of strategy and operational plans

IP REUSE

Proven government architecture and design

Data model, code, and reports

Training and documentation



Analytics dashboard provides in-depth data



Track actual versus target KPIs

Easily access various department statistics and trends

Visualize data in a variety of formats



DSD Stakeholders get the information they need

STANDARD REPORTS



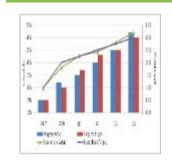
Central location to access all reports in the PMS portal

AD-HOC REPORTS



Role-based or personalized reports using SQL Builder

ANALYTICS



Access to key business data view consolidated information in real time

SCORECARDS



PMS shows current status against defined goals

DASHBOARDS



Dashboards show information most relevant to each decision-maker

The Mint Data Analytics Approach Performance Management



Develop the Strategy & Operational Plans

Define Measures and Targets

Monitor and Evaluate Performance

Report Performance

Action Planning and Follow Up

- Government Strategic Plan
- Entities Strategic Plans
- Entities Operational Plans
- Alignment between Federal and Entities

- Performance Scorecards
- Performance Agreements
- SLAs

- Strategic Objective Results
- Priority Area Results
- Initiative Results
- Individual Entities Results

- Government Reports
- Entities Reports
- Strategic Action Plans
- Initiative Action Plans
- Individual Action Plans

Mint can help



Data architecture expertise



Our experienced technical architects have implemented data warehousing and modeling for enterprise customers and governments the world over



Data science experience



Our experienced data scientists have helped design advanced analytics solutions from proof of concept through operationalization



Thank you

Mint Group www.mintgroup.net

