



# Self Billing For Italy

purchase of goods and services from operators who are non-resident in Italy

in Microsoft Dynamics 365 Business Central

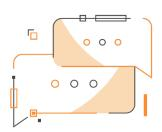




## **Self Billing For Italy**

## App for Microsoft Dynamics 365 Business Central

Thanks to the Self Billing For Italy app the Italian operator, VAT subject, who purchases goods or services from an operator (not from a private individual), who is not resident in Italy, can issue a self-billed invoice in Microsoft Dynamics Business Central.



Do you want the system to allow you to issue self-billed invoices when purchasing from operators non resident in Italy?

#### How it works

The Italian operator, VAT subject, who purchases goods or services from an operator who is not resident in Italy, can issue a self-billed invoice (if the operation takes place in Italy), thanks to the Self Billing For Italy app.

- It is therefore necessary to establish where the assignment or service is deemed to have been made for VAT purposes.
- The obligation to issue a self-billing invoice excludes intra-UE community purchases of goods and purchases of generic services from EU operators, for which the invoice received must be integrated.

#### Quick Guide

Ready to go in 3 steps:

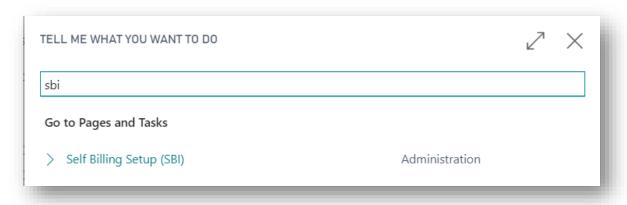
- Create a self-billing customer in Customer list
- 2. Set the self-billing report
- 3. Print a self-billing invoice/credit memo





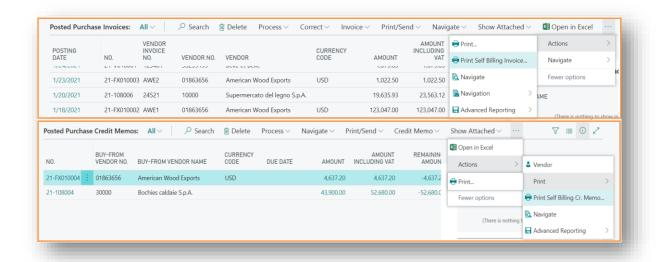
## Self Billing For Italy - SUMMARY

For a summary of the functionalities, press ALT + Q and type "SBI":



#### Self Billing

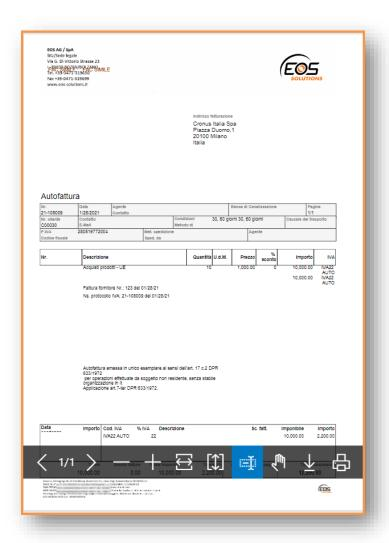
The Self Billing For Italy app allows you to print a self-invoice/credit memo from Posted Purchase Invoice/Posted Purchase Credit Memos:





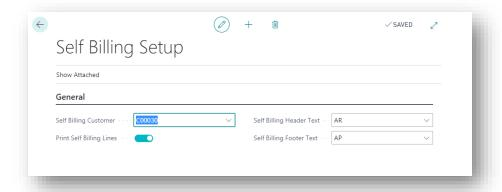


#### Print example:



## Self Billing Setup (SBI)

In Self Billing Setup the Self Billing Customer must be indicated. This customer is the billing account holder. Therefore, a new customer with company data must be set in the customer list.





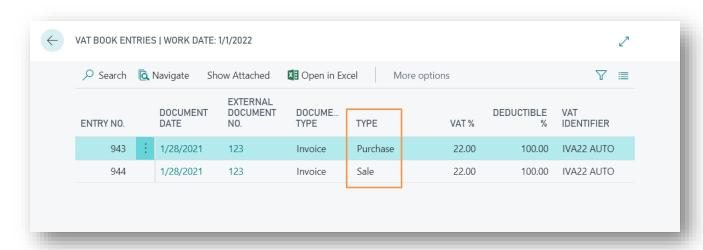


#### **VAT Posting Setup**

For a correct printing of the self billing invoice, it is necessary that the VAT posting setup for the purchase invoices is the same as the one set for the purchase invoices, that provide for the integration on sale (eg Purchases of goods or EU services or Reverse charge).

N.B.

During the posting of the purchase invoice, with the setup previously exposed, the system will also create the relative sales movement on the VAT book entries:





# Subscription

Some features of Self Billing For Italy app require a subscription.

The subscription can be activated from Subscription control panel or directly from the notification messages that the system proposes, by clicking on the link that allows you to start the subscription wizard.

Contact us for more info:

www.eos-solutions.it/en/contact-support.html





