

User Adoption Monitor

Track User Actions & Improve Adoption of Dynamics 365 CRM







Key Features

Track Actions

Most common actions including Create, Delete, Update, Set State, Form Opens and CRM access is available for tracking.

Reporting

Activity stats stored within Dynamics 365/CRM in a format that is easy to report on using either the OOB Charts or SSRS/ Power BI Reports.

Configurable

Monitoring can be configured for the choice of entities and actions.

Leaderboards

Easily view the activity breakup and individual user performance across the CRM application through Dashboard visualizations to list out key metrics.

Consolidation

Ability to choose the period by which the tracking should be consolidated. It can be summarized by Daily/ Weekly/ or Monthly basis. This helps with reviewing against goals if any set for the users.

Performance

Statistics collected in the background without impacting performance or user experience.

Log-in/Log-out & Check-in/Check-out

Track daily Log-in & Log-out details of each user in Dynamics 365 CRM. Also, keep track of time spent by each user on particular Entity records with Check-in & Check-out feature.







Available For

SUPPORTED VERSIONS

MICROSOFT DYNAMICS CRM 2016 AND ABOVE

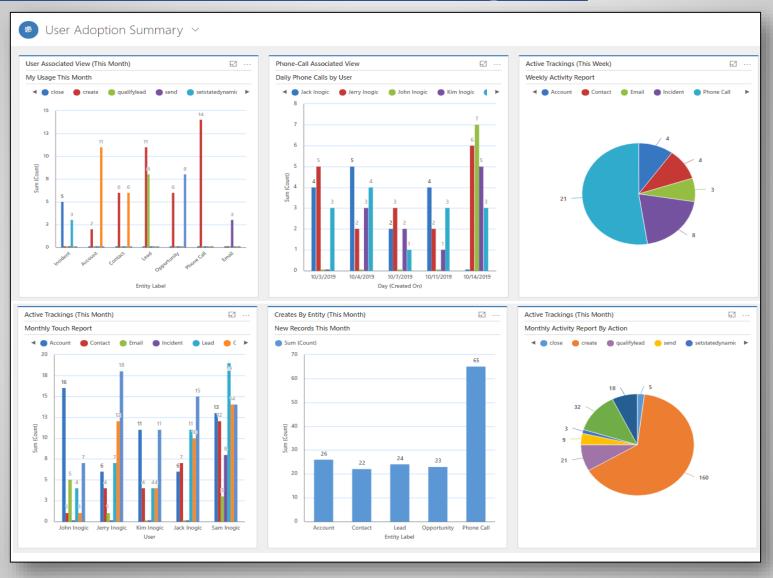
DEPLOYMENTS

- ON-PREMISES
- ONLINE





Dashboards for Performance Insights

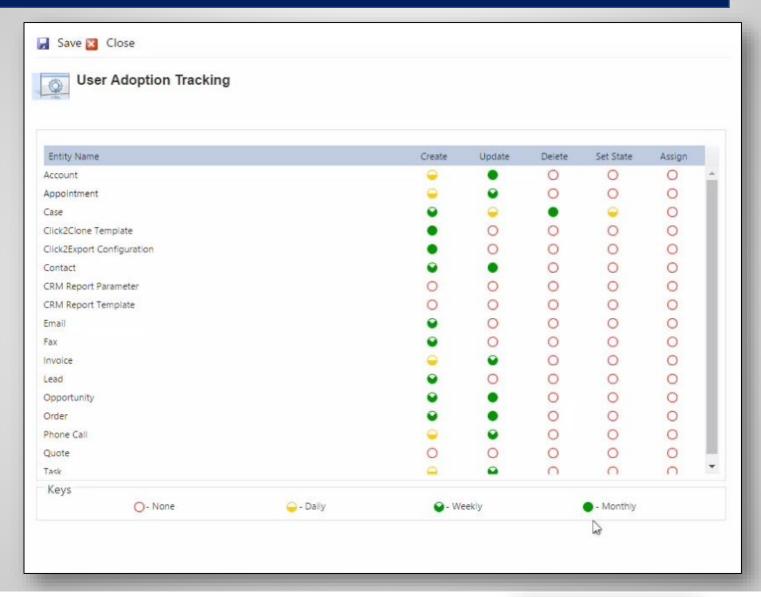








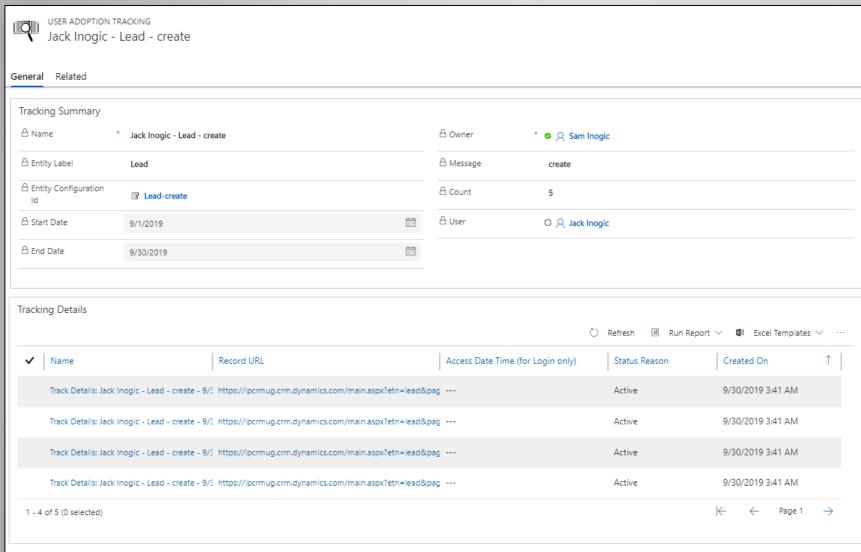
Configure Tracking for Entities & Actions








Monitor Activity Counts



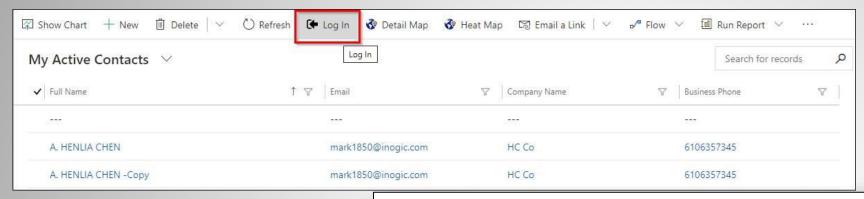
Track the Counts and also check the Audit Trail

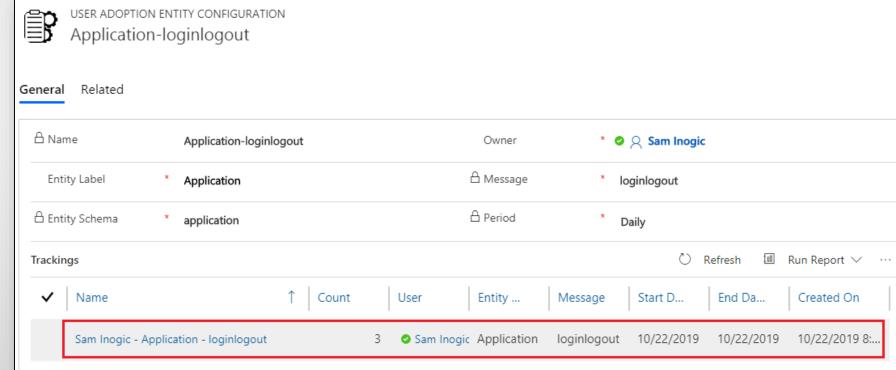







Track User Log-in/Log-out Counts



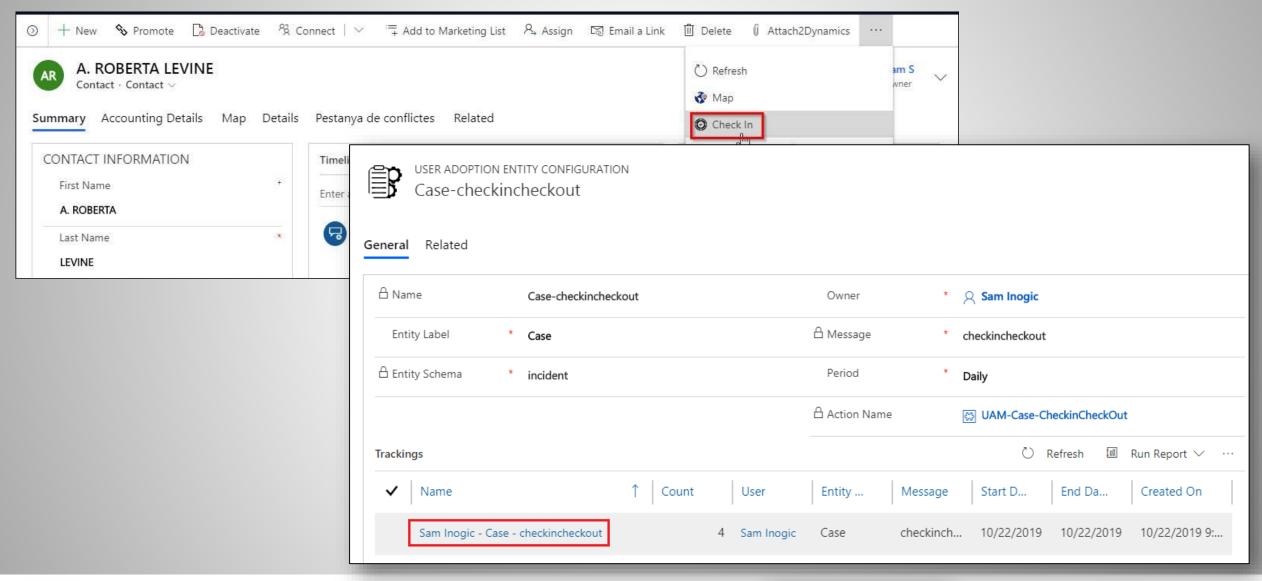









Track User Check-in/Check-out Counts









Next Steps

Learn more about **User Adoption Monitor** today.

Get your free User Adoption Monitor trial now from our website or Microsoft AppSource!

Get started with **User Adoption Monitor Videos**

Email: crm@inogic.com

