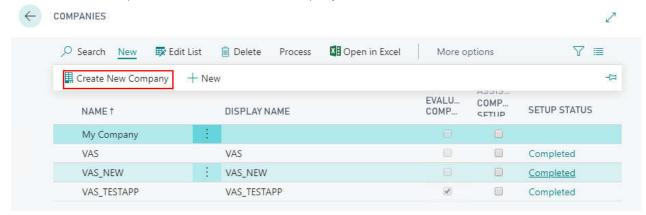


DiCentral - Vietnam Localization Pack for Business Central Demo Scenario

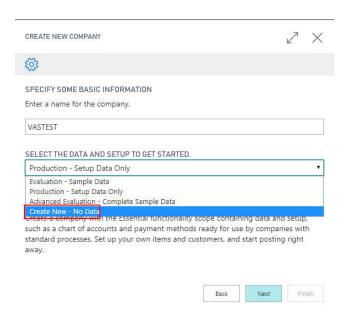
Key Usage Scenario

1.1 Creating New a Company

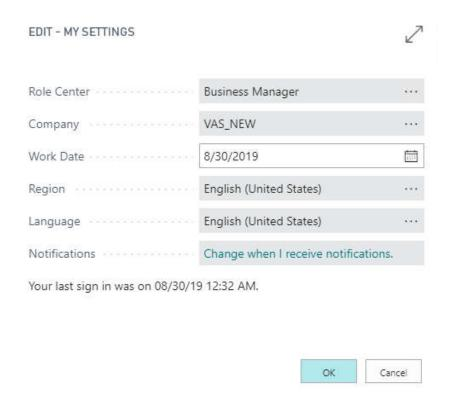
- Go to Companies, click Create New Company button



Choose Create New – No Data in Select the data and setup to get started field



1.2 Choose company, region, language



1.3 Key Usage Scenario

- These steps work for testing:
 - o **1. Permission Setup.pdf:** This document provides instructions on how to set up permission set.
 - 2. Package & Setup.pdf: This document provides instructions on how to apply demo RapidStart package and setup VAS configuration.
 - o **3. Transaction Posting & Reports.pdf:** This document provides instructions on how to post transaction and view the reports in VAS package.
 - Trial Balance Sheet
 - Financial Statements

Copyright and Legal Disclaimers

Copyright © 2018 by DiCentral Corporation

All rights reserved. This document and all content that is contained, embedded and linked to this document, and that is written by DiCentral Corporation, or its partners or affiliates is copyright and bound by all copyright laws.

This document is the property of DiCentral Corporation and/or its affiliates and contains public information about proprietary products and/or services. All information contained herein is the property and exclusive copyright of DiCentral Corporation. No information within this document, nor information about the products or services described in this document, may be distributed or copied without the expressed written consent of DiCentral Corporation.

For further information, contact DiCentral Corporation.



Address: Pasteur Tower, 139 Pasteur St., Ward 6, Dist. 3

Phone: +84-28-3547-3000
Email vietnam@dicentral.com
Website: www.dicentral.com.vn