SL Overlay

Features built with SL customers in mind, but available to all BC users for free

SL Overlay

The SL Overlay adds new features to Microsoft Dynamics 365 Business Central that everyone can use

The SL Overlay is the result of working with users to add features based on Microsoft Dynamics SL functionality that add value to all users of Microsoft Dynamics 365 Business Central, not just Dynamics SL users.

Two scheduled releases:

Fall 2020

Spring 2021

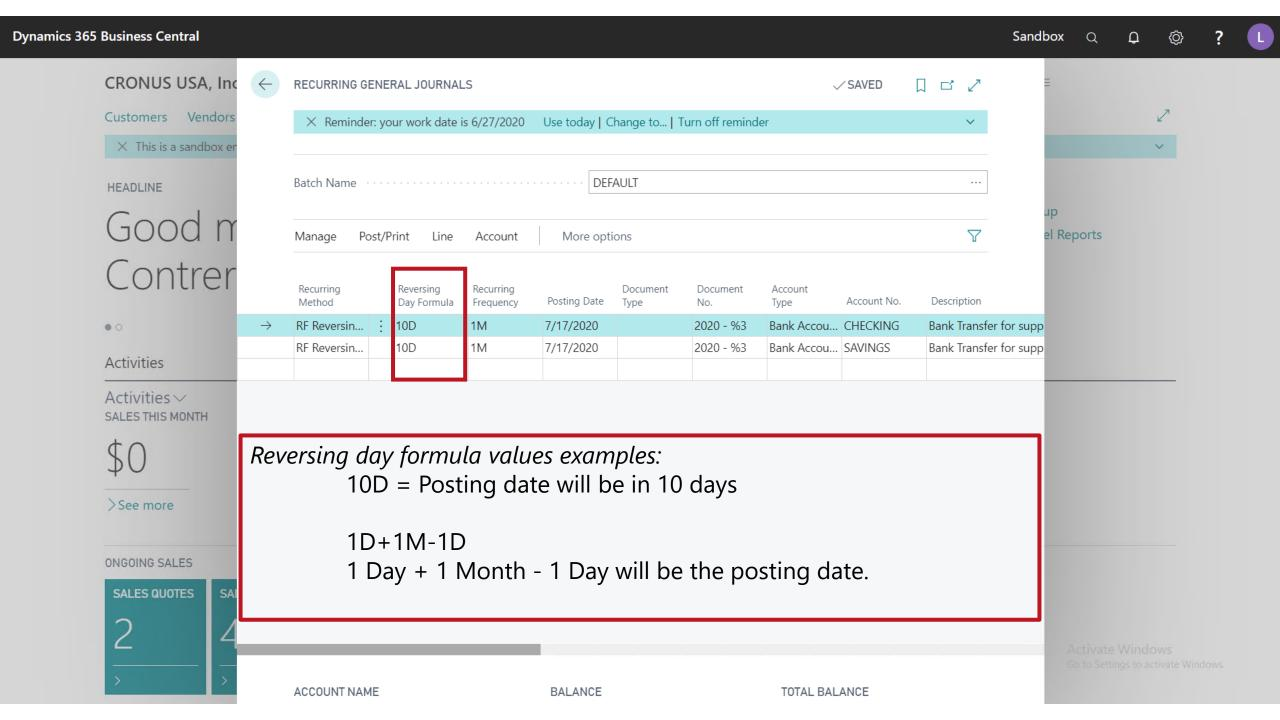
SL Overlay Fall 2020 release

What's included

- Recurring Journal Reversing Journal
 - Set the date of the Reversing Journal for Recurring Journals
- Warning Messages
 - Adding 25 additional warning messages for data missing from key fields
- Shortcut Dimensions 3-8
 - Adding Shortcut Dimensions to Financial setup and data entry screens

Reversing Journal

- Dynamics 365 BC Recurring Journals feature creates a reversing entry set to **post the next day**.
- Microsoft Dynamics SL users are used to entering recurring journals where the reversing entry posts to the next period/month.
- The SL Overlay adds the ability to set when a reversing entry happens:
 - New Reversing Day Formula field added to screen
 - Set reversing date to any date



Warning Messages

- Dynamics 365 Business Central automatically saves data being entered
- Dynamics 365 Business Central's **My Notifications** screen is used to manage warning messages to remind users when entering data
- Microsoft Dynamics SL users are used to being warned if any "key" fields/ are not populated
- The SL Overlay
 - Adds 25 warning messages to Dynamics 365 Business Central financial screens to assist entering data using the My Notifications screen
- Warning messages can be turned on or off for each user

Sandbox Q











MY NOTIFICATIONS | WORK DATE: 6/30/2020

✓ SAVED

O W	arn about X				7 ≣
	Notification		Enabled	Conditions	
\rightarrow	Warn about invalid code (Employee)	:		(View filter details)	
	Warn about missing values in Number Series (FA)		✓	(View filter details)	
	Warn about missing Tax Area Code (AP)		✓	(View filter details)	
	Warn about missing Bank Account Nos.		✓	(View filter details)	
	Warn about missing Payment Terms Code		✓	(View filter details)	
	Warn about missing Gen. Bus. Posting Group (AP)		✓	(View filter details)	
	Warn about missing Employee Nos		~	(View filter details)	
	Warn about missing Vendor Posting Group		~	(View filter details)	
	Warn about missing values in Number Series (AP)		~	(View filter details)	
	Warn about missing values in Numbering (JOB)		~	(View filter details)	
	Warn about unreleased orders.		~	_	
	Warn about unposted documents.		~	Document Type: Invoice	
	Warn about missing Reminder Terms Code		~	(View filter details)	
	Warn about missing fields prior to exiting screen (TAX)		☑	(View filter details)	
	Warn about missing Deposit Nos.		☑	(View filter details)	
	Warn about missing values in Number Series (AR)		☑	(View filter details)	
	Warn about missing FA Subclass Code		✓	(View filter details)	
	Warn about missing Gen. Bus. Posting Group (AR)		✓	(View filter details)	
	Warn about invalid code (1099)		✓	(View filter details)	
	Warn about missing Customer Posting Group		✓	(View filter details)	
	Warn about missing values in Numbering (IN)		✓	(View filter details)	Activate Windows
	Warn about invalid Name		✓	(View filter details)	Go to Settings to activate V
	Warn about missing fields in Gen. Posting Setup		✓	(View filter details)	
	Warn about missing Tax Area Code (AR)		✓	(View filter details)	

List of all Warning message

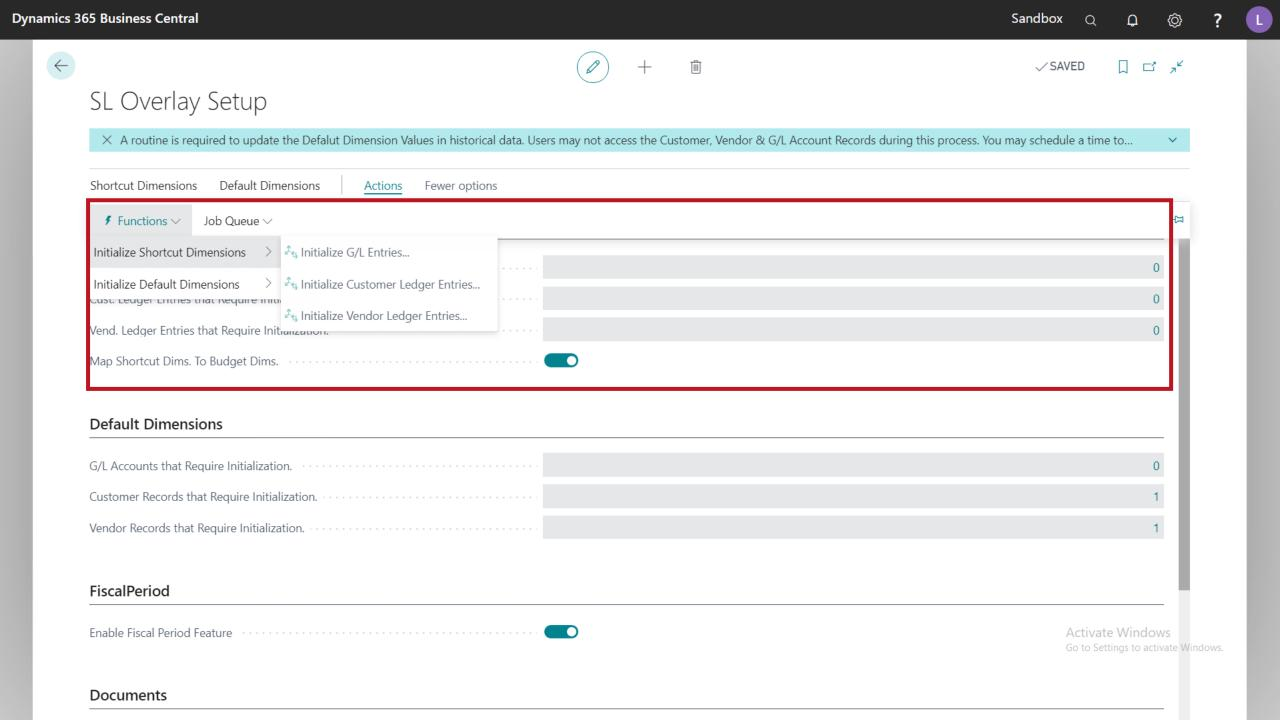
Notification	Notification
1. Warn about missing Bank Account Nos.	8. Warn about missing values in Number Series (AP)
2. Warn about missing Deposit Nos.	9. Warn about missing Tax Area Code (AP)
3. Warn about missing values in Number Series (AR)	10. Warn about missing Gen. Bus. Posting Group (AP)
4. Warn about missing Tax Area Code (AR)	11. Warn about missing Vendor Posting Group
5. Warn about missing Gen. Bus. Posting Group (AR)	12. Warn about invalid account category
6. Warn about missing Customer Posting Group	13. Warn about invalid code (1099)
7. Warn about missing Payment Terms Code	14. Warn about invalid code (Employee)

List of all Warning message

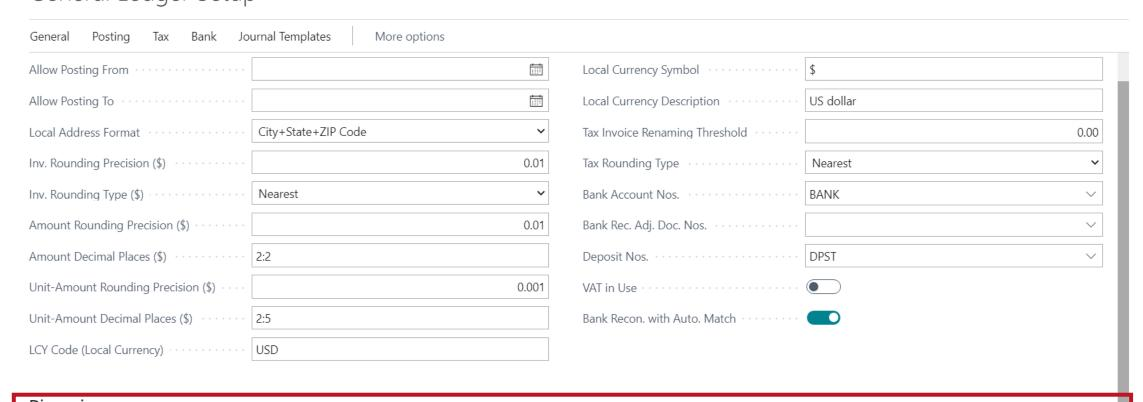
Notification	Notification
15. Warn about missing values in Number Series (FA)	21. Warn about missing Reminder Terms Code
16. Warn about missing FA Subclass Code	22. Warn about missing values in Numbering (IN)
17. Warn about missing Employee Nos	23. Warn about missing values in Numbering (JOB)
18. Warn about missing fields prior to exiting screen (FA)	24. Warn about missing fields prior to exiting screen (TAX)
19. Warn about missing values in Default and Numbering	25. Warn about missing fields in Gen. Posting Setup
20. Warn about invalid Name	

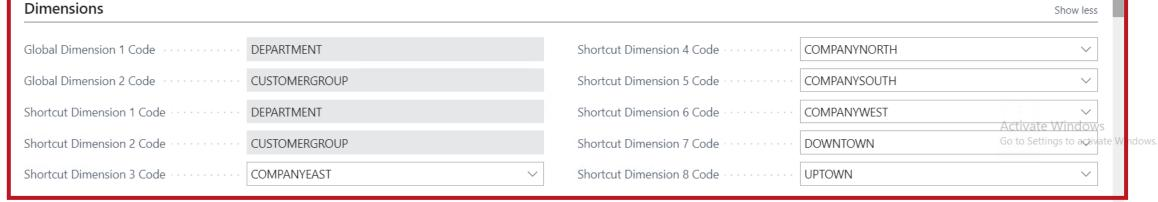
Adding Shortcut Dimensions 3-8

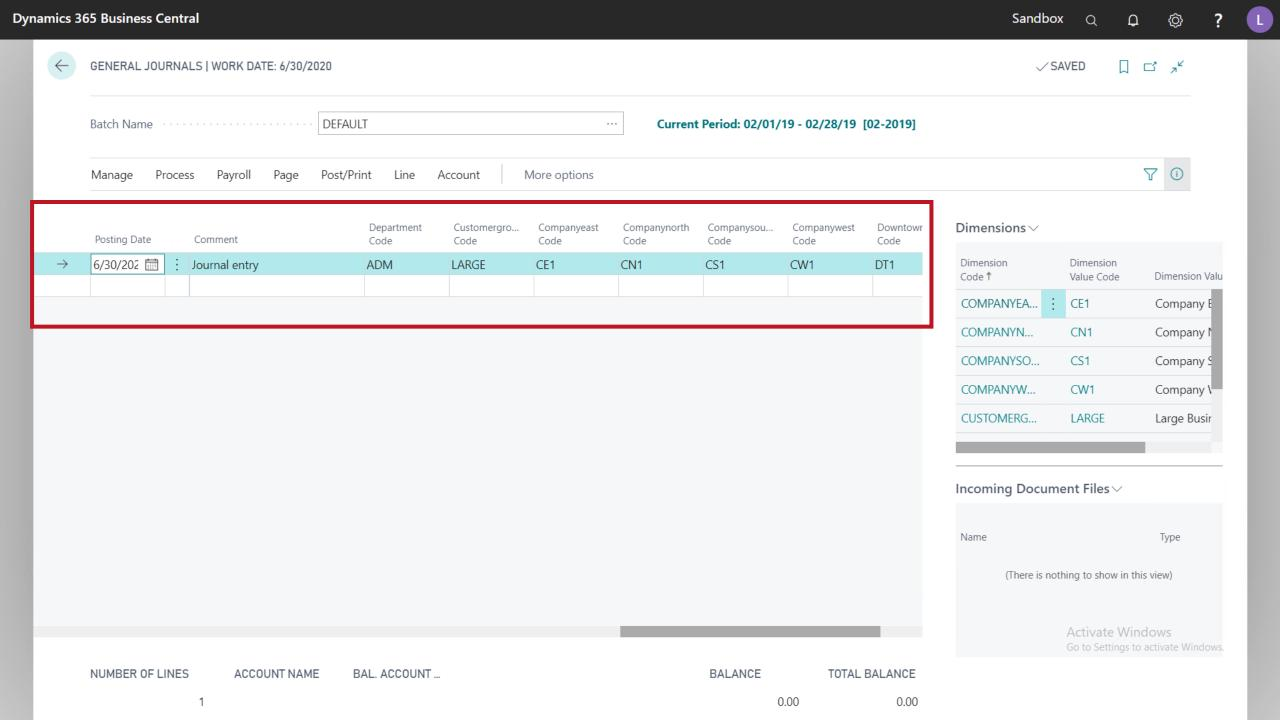
- Dynamics 365 Business Central dimensions are similar in concept to the Dynamics SL subaccount segments
- Dynamics 365 Business Central includes up to 8 dimensions
- Dimension 1-2 are global dimensions available on all screens
- Dimension 3-8 are only available in Dynamics 365 Business Central by drilling down to other screens to view or enter data
- The SL Overlay
 - Adds shortcut dimension 3-8 to financial maintenance and data entry screens.
 - Allows filtering on ledger entries and reports on dimensions 3-8













1,000.80

0.00

Total Excl. Tax (USD)

Total Tax (USD)

1,000.80

Go to Settings to activate Windows.

1,000.80

Activate Windows

Subtotal Excl. Tax (USD)

Inv. Discount Amount Excl. Tax (USD)

Invoice Discount %

SL Overlay Spring 2021 release

- Changing terminology
- 10 new SL based reports
- Batch processing
- GL Register page enhancements
- Period fields
- New graphic menu using SL menu layout