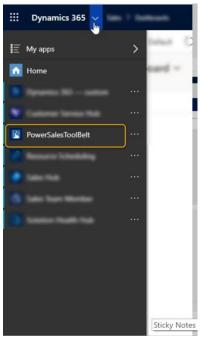
www.powerobjects.com

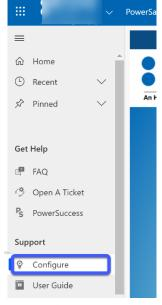


How Do I Register PowerSalesToolBelt?

After importing the add-on, locate ModelDriven app called PowerSalesToolBelt in 'Settings → Apps' section or navigate as follows.



Once the app is opened, click on Configure.

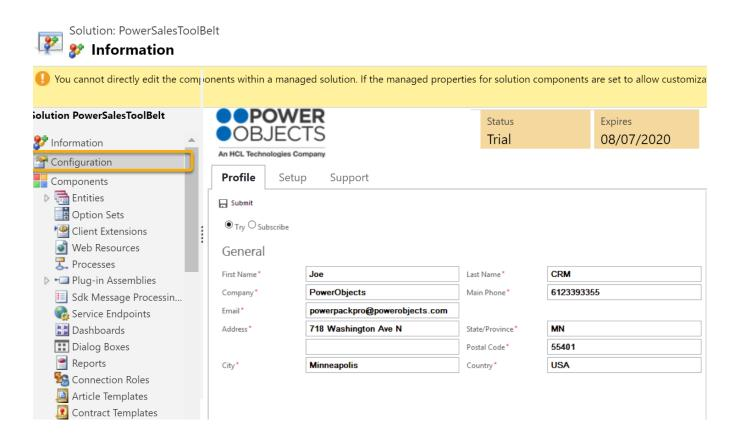




1-866-770-3355

www.powerobjects.com

This will take you to the Solution Page of the add-on. Now click on Configuration.



Complete the fields in the General section and press Submit - if you've previously registered an add-on, this information will already be filled in. Once the solution is successfully registered, you will see the Status and Expiration fields in the upper right corner change.

Tip:

The Solutions area can be found by any CRM user with full System Administrator privileges by navigating to Settings, then Solutions, or by navigating to Settings \rightarrow Apps \rightarrow Click on App called 'PowerSalesToolBelt.







