

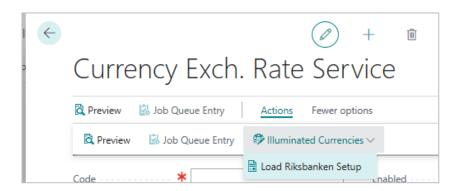
Illuminated Currencies

Prerequisites

1. The environment needs to have one admin user and make sure that this user has permissions to currencies, currency exchange rate services and job queue.

Setup

- 1. Make sure you are signed in as the admin user.
- 2. Search for Currency Exchange Rate Services.
- 3. Click on **New** to create a new exchange rate service.
- 4. In the menu, click on **Actions** and then on **Load Riksbanken Setup**.

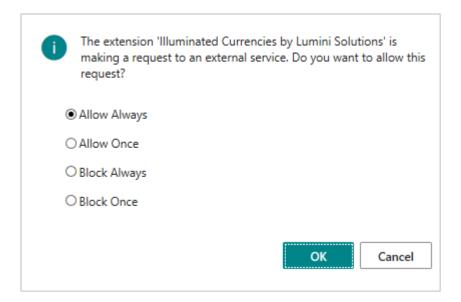


5. To enable the service, click on **Enable/Disable Service**.

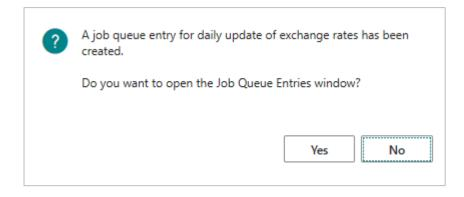




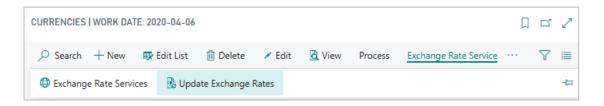
6. In the popup asking for external services, mark Allow always and click on OK.



7. A popup open for the created job queue (standard Business Central). Click **No**.



8. Go to Currencies, click on Exchange Rate Service and then on Update Exchange Rates.



9. Validate that the currencies have been updated.