



# BEHIND A FINGERPRINT THERE IS A WORLD OF MANAGEMENT AND INTEGRATION









### What do we offer to our clients?

Time and Attendance Tracking Management for your enterprise.

- 100% online software.
- Legal notifications. Different ways to register attendance.
- Alternatives without initial investment.
- Track your employees time and attendance in real time.
- Integrable with HR and ERP softwares.



We have sereval ways to register your attendance information:



Marking through fingerprint reader



вох

Biometric clock with fingerprint reader and printer





APP

Smartphone app for field workers



CALL

Marking through a telephone call









## TRACKING USE OF BIOMETRY







Thanks to our different ways to marking, which adapt to your budget and needs, you can not only track attendance, delays and overtime at different levels, but you can also collect information about your workers and their habits, in a completely automated way, helping you to control the risks of non-compliance, while improving the productivity of your staff.

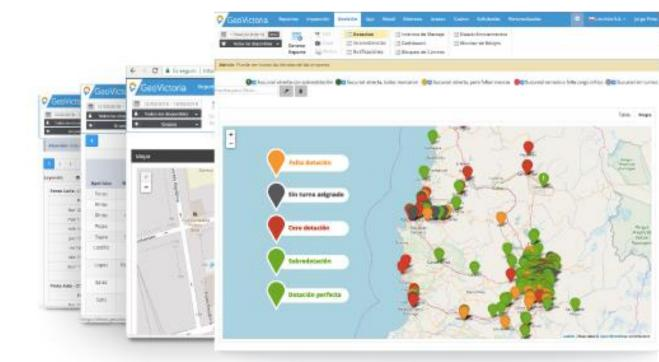
We use the equipment with the highest standards of safety and quality, which not only deliver information in real time (with statistics and indicators), but also help to prevent fraud and alterations, thanks to the reliability of biometric systems.



















Always alert









#### **VARIOUS KINDS OF REPORTS**

#### **MONITORING**

Staff Location

Location History

Warnings

Staff Level

#### **TIMECARDS**

#### **REPORTS**

Jobs Summary
Projects Summary
Users Summary

#### **MANAGE**

**Daily Timecards** 

**Detailed Timecards** 

Delays Report

Absentee Report

Time Off Report

Time Off Requests

Payroll

#### **SCHEDULING**

**SMART REPORTS** 

#### **LISTS**

Time Offs

Punch









## PLANNING OPERATIONAL EFFICIENCY



#### **INDICATORS**

- % Group absences
- % Daily absences
- % Daily absences by age group
- Daily, monthly and group absences

#### **INDICATORS**

Overtime Hours per Person



Average Absences: 6.88

Average Delays: 5.2









**NUESTROS PARTNERS TECNOLÓGICOS** 





## SOLUTIONS TAILORED TO YOUR BUSINESS

Find out about the profitability or quality of service of each unit or cost center.



#### **GET VISIBILITY**

You will see worrisome trends while there is still time to take corrective actions.



## IMPROVE YOUR RESULTS CONTINUOUSLY

Through the comprehensive management of specific KPIs in your company, you can solve and improve sustained results over time.



#### **IDENTIFY CAUSES**

Performance, productivity, profitability and different work behavior problems.










## INTEGRATION

#### WITH REMUNERATION SOFTWARE

By having an integration API, our platform can communicate with any system that your company uses, synchronizing the information. Below you can see some of the systems with which we have successfully communicated.























### **CLIENTS**

OVER 2000 COMPANIES THROUGHOUT LATIN AMERICA.































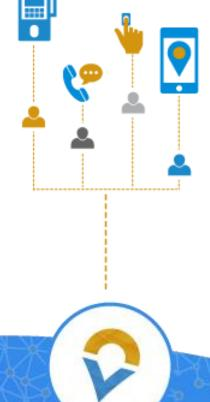
















# BEHIND A FINGERPRINT THERE IS A WORLD OF MANAGEMENT AND INTEGRATION

