# CAD/ERP LINK SOLID EDGE 3D CAD

Bluestar CAD/ERP Link provides an easy migration path to expand to Bluestar PLM as your business grows.



## BIDIRECTIONAL LINK BETWEEN CAD & ERP

#### **TODAYS CHALLENGE**

When CAD and ERP users work independently in detached systems - Errors will occur - because of unsynchronized data between Engineering and Operations. Due to human error, it is likely that inaccurate and redundant data will be used within the system, leading to costly errors, collaboration complications, valuable time spend double-checking data and fixing errors.

#### **BENEFITS**

Easy access to ERP data

Enhance collaboration between engineering & manufacturing teams

Eliminate redundant data entry

Superior data & drawing integrity

Greater data transparency

Prevents duplicate data and drawings

Maximize engineering productivity

Reduce errors & save time

Future-proof & scalable

Quick and easy installation

## SUPPORTS

Solid Edge 3D CAD products

Microsoft Dynamics 365

Microsoft Dynamics AX 2012 (R1, R2, R3)

Microsoft Dynamics AX 2009

SOLID EDGE CAD/ERP LINK is an easy-to-use data integration system available for Microsoft Dynamics 365 for Finance and Operations & Dynamics AX (ERP) and the Solid Edge CAD system.

By providing a real-time link between users' Inventor and Microsoft Dynamics systems, CAD/ERP LINK virtually reduces manual data entry.

**SOLID EDGE 3D CAD** is a software tools that address all aspects of the product development process – 3D design, simulation, manufacturing, data management (CAD).

**MICROSOFT DYNAMICS 365 FOR FINANCE AND OPERATIONS** is a Microsoft enterprise resource planning (ERP) system for medium to large organisations. The software, part of the Dynamics 365 product line. (D365)











Solid Edge

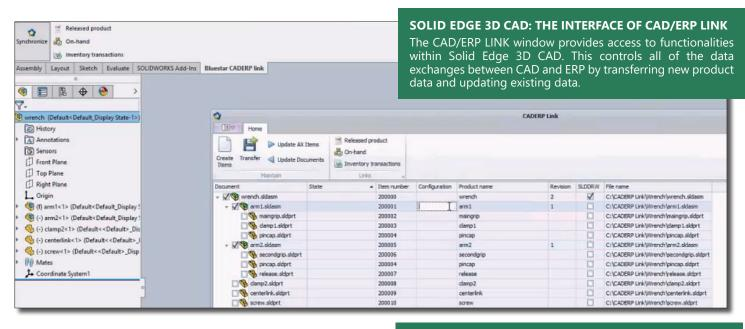
CAD/ERP LINK

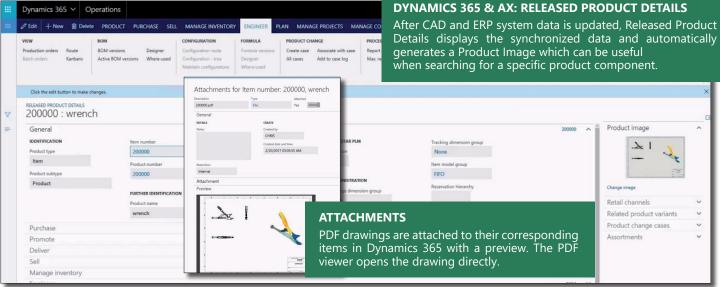
Microsoft Dynamics

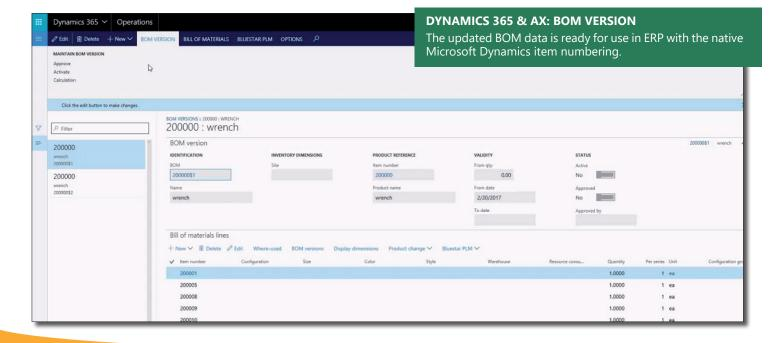
**CAD/ERP LINK** enables Solid Edge users to seamlessly share their product data; BOMs, Item data and drawings with downstream ERP users, who need it for purchasing, manufacturing, and other related activities. In return, Inventor users are granted access to valuable data from ERP, such as prices, on-hand quantities, and lead times. Through this access, considerations, such as price, quality and operational experience, are easily incorporated into the product design process.

# CAD/ERP LINK

### **SOLID EDGE 3D CAD**







# One solution for everyone

<b>KEY FEATURES</b>	EXPLAINED	BENEFITS
Auto-exchange of Items, Properties, & BOMs	CAD/ERP LINK's unique functionality allows for the automatic exchange data of Items, Properties, and BOMs, between CAD and ERP.	Ensures the CAD and ERP data is updated. Users work with reliable, accurate, and timely data.
Auto-creation of new ERP Items	CAD/ERP LINK automatically creates a new ERP Item when CAD data is transferred to the ERP system.	ERP item data is exchanged with CAD.
ERP based item numbering	CAD/ERP LINK follows the item numbering from the ERP system by default.	This prevents item-numbering conflict between CAD and ERP.
PDF Conversion of CAD Drawings	Generates automatic PDFs by check in, ensuring that drawings are available in the ERP system.	PDF format makes drawings easy to view outside the engineering department, and pdf is a general accepted format.
Export PDF Drawings to ERP	PDFs exports automatically together with the Item and BOMs when CAD to ERP data transfer takes place. The PDFs are linked to the Item in ERP.	CAD-users do not depend on a specialized ERP-user re-keying CAD data manually. ERP is provided with the most current data versions for all users. Drawings made accessible in ERP.
Automatic titleblock population & maintenance	CAD/ERP LINK updates properties related to new data, which controls the titleblock fields.	Easy and reliable titleblock maintenance.

## What makes CAD/ERP LINK Unique?

- One solution for everyone (D365) Engineering & Operations
- Easy access to data for Engineering and Operations
- Developed for Dynamics 365 & AX based platform
- Embedded in Solid Edge 3D CAD native interface
- Seamless and bidirectional transfer of CAD & ERP data

<b>KEY BENEFITS</b>	EXPLAINED	
Easy access to ERP data	CAD users gets directly access to the ERP data from the CAD system. CAD-users has access to related information on the item. Allowing everybody to work in the same system.	
Eliminate redundant data entry	CAD/ERP LINK unifies data in the CAD & ERP systems, bringing an end to manual data entry and the existence of redundant data.	
Reduce errors & save time	By automatically updating changes to product data, CAD/ERP LINK eliminates the task of manual data handling, leading to fewer errors.	
Optimize engineering productivity	By minimizing the time spent on clerical tasks, such as manually transfer product data to other teams, the engineering team can spend time where it is most valuable: executing projects and perfecting designs.	
Quick and easy installation	CAD/ERP LINK is ready with a quick and easy installation. Short and to-the point training sessions.	
Future-proof & scalable	Paves the way for easy Bluestar PLM implementation in the future	